For Research Use Only

## ASRGL1 Polyclonal antibody Catalog Number: 11400-1-AP 16 Publications




Basic Information	Catalog Number: 11400-1-AP	GenBank Accession Nu BC021295	ımber:	Purification Method: Antigen affinity purification		
	Size:	GeneID (NCBI):		Recommended Dilutions:		
	150ul , Concentration: 750 ug/ml by Nanodrop and 367 ug/ml by Bradford	80150 UNIPROT ID: Q7L266		WB 1:500-1:2000 IP 0.5-4.0 ug for 1.0-3.0 mg of total protein lysate		
	method using BSA as the standard;					
	Source: Rabbit	Full Name: asparaginase like 1		IHC 1:50-1:500 IF/ICC 1:50-1:500		
	Isotype: IgG	Calculated MW: 308 aa, 32 kDa Observed MW: 32-40 kDa, 20-25 kDa, 15-19 kDa				
	Immunogen Catalog Number: AG1955					
Applications	Tested Applications:		Positive Cont	ontrols:		
	WB, IHC, IF/ICC, IP, ELISA		WB: HeLa cells,			
	WB, IHC, IF	Cited Applications: IP : HeLa cells, WB, IHC, IF				
	Species Specificity:		IHC : human g	C : human gliomas tissue,		
	human, mouse, rat		IF/ICC : HeLa	cells,		
	Cited Species: human, mouse, rat, cat					
	Note-IHC: suggested antigen retrieval with TE buffer pH 9.0; (*) Alternatively, antigen retrieval may be performed with citrate buffer pH 6.0					
		ith citrate				
Background Information	buffer pH 6.0	) is also named as ALP, beta-aspartyl peptidas( ory neurotransmitter in If 32 kDa and 19 kDa. Tv	e activity. It ma some brain reg vo lower molec	y be involved in the production of gions. ASRGL1 has 2 isoforms prod cular weight bands (23 and 15 kDa		
	<b>buffer pH 6.0</b> Asparaginase-like protein 1 (ASRGL1 ASRGL1 has both L-asparaginase and aspartate, which can act as an excitat by alternative splicing with the MW of be detected corresponding to the proc	) is also named as ALP, beta-aspartyl peptidas( ory neurotransmitter in If 32 kDa and 19 kDa. Tv	e activity. It ma some brain reg vo lower molec (PMID: 2710610	y be involved in the production of gions. ASRGL1 has 2 isoforms prod cular weight bands (23 and 15 kDa		
	buffer pH 6.0   Asparaginase-like protein 1 (ASRGL1   ASRGL1 has both L-asparaginase and aspartate, which can act as an excitat by alternative splicing with the MW corresponding to the processory   Author Public	) is also named as ALP, beta-aspartyl peptidase ory neurotransmitter in of 32 kDa and 19 kDa. Tw ressed α and β subunits med ID Journa	e activity. It ma some brain reg vo lower molec (PMID: 2710610	y be involved in the production of gions. ASRGL1 has 2 isoforms prod cular weight bands (23 and 15 kDa 00). Application		
Background Information	buffer pH 6.0   Asparaginase-like protein 1 (ASRGL1   ASRGL1 has both L-asparaginase and aspartate, which can act as an excitate by alternative splicing with the MW or be detected corresponding to the proceed detected detec	) is also named as ALP, beta-aspartyl peptidase ory neurotransmitter in of 32 kDa and 19 kDa. Tv ressed α and β subunits med ID Journal 35763 BMC Me	e activity. It ma some brain reg vo lower molec (PMID: 2710610	y be involved in the production of gions. ASRGL1 has 2 isoforms prod cular weight bands (23 and 15 kDa po). Application sord WB		
	buffer pH 6.0   Asparaginase-like protein 1 (ASRGL1   ASRGL1 has both L-asparaginase and aspartate, which can act as an excitate by alternative splicing with the MW or be detected corresponding to the processory   Author Public Pengfei Xu   Yongkui Wang 331	) is also named as ALP, beta-aspartyl peptidase ory neurotransmitter in f 32 kDa and 19 kDa. Tv ressed α and β subunits med ID Journa 35763 BMC Mi 71191 Toxicol	e activity. It ma some brain reg vo lower molec (PMID: 2710610 L usculoskelet Di	y be involved in the production of gions. ASRGL1 has 2 isoforms prod cular weight bands (23 and 15 kDa po). Application sord WB		
	buffer pH 6.0   Asparaginase-like protein 1 (ASRGL1   ASRGL1 has both L-asparaginase and aspartate, which can act as an excitate by alternative splicing with the MW or be detected corresponding to the processory   Author Public Pengfei Xu   Yongkui Wang 331	) is also named as ALP, beta-aspartyl peptidase ory neurotransmitter in if 32 kDa and 19 kDa. Tv ressed α and β subunits med ID Journa 35763 BMC Mu 71191 Toxicol 12967 Front C er shipment.	e activity. It ma some brain reg vo lower molec (PMID: 2710610 l usculoskelet Di	y be involved in the production of gions. ASRGL1 has 2 isoforms prod cutar weight bands (23 and 15 kDa 20). Application sord WB ol WB,IHC		

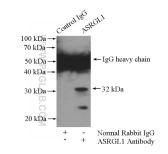
For technical support and original validation data for this product please contact: T: 1 (888) 4PTGLAB (1-888-478-4522) (toll free E: proteintech@ptglab.com in USA), or 1(312) 455-8498 (outside USA) W: ptglab.com

This product is exclusively available under Proteintech Group brand and is not available to purchase from any other manufacturer.

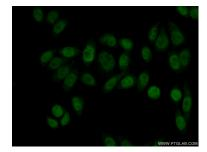
## Selected Validation Data



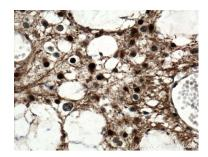
HeLa cells were subjected to SDS PAGE followed by western blot with 11400-1-AP (ASRGL1 antibody) at dilution of 1:500 incubated at room temperature for 1.5 hours.



IP result of anti-ASRGL1 (IP:11400-1-AP, 4ug; Detection:11400-1-AP 1:500) with HeLa cells lysate 3200ug.



Immunofluorescent analysis of (10% Formaldehyde) fixed HeLa cells using 11400-1-AP (ASRGL1 antibody) at dilution of 1:50 and Alexa Fluor 488-conjugated Goat Anti-Rabbit IgG(H+L).



Immunohistochemical analysis of paraffinembedded human gliomas tissue slide using 11400-1-AP (ASRGL1 antibody) at dilution of 1:200 (under 40x lens. Heat mediated antigen retrieval with Tris-EDTA buffer (pH 9.0).