For Research Use Only

SH2D1B Polyclonal antibody

Catalog Number:11871-1-AP 8 Publications

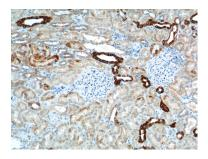
Antibodies | ELISA kits | Proteins WWW.ptglab.com

Basic Information	Catalog Number: 11871-1-AP	GenBank Accession Number: BC022407	Purification Method: Antigen affinity purification	
	Size:	GenelD (NCBI):	Recommended Dilutions:	
	150ul, Concentration: 400 ug/ml by	117157	IHC 1:50-1:500	
	Nanodrop and 367 ug/ml by Bradford method using BSA as the standard;	UNIPROT ID: 014796	IF/ICC 1:50-1:500	
	Source: Rabbit	Full Name: SH2 domain containing 1B		
	lsotype: IgG	Calculated MW: 132 aa, 15 kDa		
	Immunogen Catalog Number: AG2454	Observed MW: 15 kDa		
Applications	Tested Applications:	Positive	Controls:	
	IHC, IF/ICC, ELISA IHC : human kidney tissue,		nan kidney tissue,	
	Cited Applications: ColP	IF/ICC : HepG2 cells,		
	Species Specificity: human, mouse, rat			
	Cited Species:			
	human			
	Note-IHC: suggested antigen r TE buffer pH 9.0; (*) Alternativ retrieval may be performed w buffer pH 6.0	vely, antigen		
Background Information	Note-IHC: suggested antigen r TE buffer pH 9.0; (*) Alternativ retrieval may be performed w buffer pH 6.0 SH2D1B, also named as EAT2, an ada plays a role in controlling signal tran expressed on the surface of professio	vely, antigen ith citrate ptor expressed in innate immune sduction through at least four rece nal antigen-presenting cells. EAT		
	Note-IHC: suggested antigen r TE buffer pH 9.0; (*) Alternation retrieval may be performed we buffer pH 6.0 SH2D1B, also named as EAT2, an ada plays a role in controlling signal tran expressed on the surface of professio immune responses and also result in	vely, antigen ith citrate ptor expressed in innate immune sduction through at least four rece nal antigen-presenting cells. EAT	•	
	Note-IHC: suggested antigen r TE buffer pH 9.0; (*) Alternativ retrieval may be performed w buffer pH 6.0 SH2D1B, also named as EAT2, an ada plays a role in controlling signal tran expressed on the surface of professio immune responses and also result in Author Put	vely, antigen ith citrate ptor expressed in innate immune sduction through at least four rece nal antigen-presenting cells. EAT more potent Carcinoembryonic a	eptors, CD84, SLAMF1, LY9 and CD244, -2 overexpression would enhance the innat ntigen-specific adaptive immune response	
Background Information Notable Publications	Note-IHC: suggested antigen r TE buffer pH 9.0; (*) Alternative retrieval may be performed we buffer pH 6.0SH2D1B, also named as EAT2, an ada plays a role in controlling signal tran expressed on the surface of professio immune responses and also result inAuthorPutLihi Radomir289	vely, antigen ith citrate ptor expressed in innate immune sduction through at least four rece nal antigen-presenting cells. EAT more potent Carcinoembryonic a pmed ID Journal	eptors, CD84, SLAMF1, LY9 and CD244, -2 overexpression would enhance the innat ntigen-specific adaptive immune response Application	
	Note-IHC: suggested antigen r TE buffer pH 9.0; (*) Alternation retrieval may be performed we buffer pH 6.0SH2D1B, also named as EAT2, an ada plays a role in controlling signal tran expressed on the surface of profession immune responses and also result inAuthorPut Lihi RadomirLihi Radomir289Ivayla E Gyurova318	vely, antigen ith citrate ptor expressed in innate immune sduction through at least four rece nal antigen-presenting cells. EAT more potent Carcinoembryonic a pmed ID Journal 204129 J Immunol	eptors, CD84, SLAMF1, LY9 and CD244, -2 overexpression would enhance the innat ntigen-specific adaptive immune response Application FC,CoIP	
	Note-IHC: suggested antigen r TE buffer pH 9.0; (*) Alternation retrieval may be performed we buffer pH 6.0SH2D1B, also named as EAT2, an ada plays a role in controlling signal tran expressed on the surface of profession immune responses and also result inAuthorPut Lihi RadomirLihi Radomir289Ivayla E Gyurova318	vely, antigen ith citrate ptor expressed in innate immune sduction through at least four rece nal antigen-presenting cells. EAT: more potent Carcinoembryonic a omed ID Journal 204129 J Immunol 224507 Front Immunol 286175 Immunity er shipment.	eptors, CD84, SIAMF1, LY9 and CD244, -2 overexpression would enhance the inna- ntigen-specific adaptive immune response Application FC,CoIP FC	

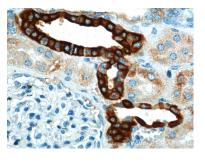
For technical support and original validation data for this product please contact:T: 1 (888) 4PTGLAB (1-888-478-4522) (toll free
in USA), or 1(312) 455-8498 (outside USA)E: proteintech@ptglab.comW: ptglab.com

This product is exclusively available under Proteintech Group brand and is not available to purchase from any other manufacturer.

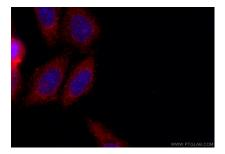
Selected Validation Data



Immunohistochemical analysis of paraffinembedded human kidney tissue slide using 11871-1-AP (SH2D1B Antibody) at dilution of 1:200 (under 10x lens).



Immunohistochemical analysis of paraffinembedded human kidney tissue slide using 11871-1-AP (SH2D1B Antibody) at dilution of 1:200 (under 40x lens).



Immunofluorescent analysis of (-20°C Ethanol) fixed HepG2 cells using SH2D1B antibody (11871-1-AP) at dilution of 1:200 and CoraLite®594-Conjugated Goat Anti-Rabbit IgG(H+L) (SA00013-4).