## For Research Use Only

# KIF22 Polyclonal antibody

Catalog Number: 13403-1-AP

**Featured Product** 

3 Publications



**Basic Information** 

Catalog Number: GenBank Accession Number:

13403-1-AP BC028155 GeneID (NCBI): Size:

150ul , Concentration: 400 ug/ml by Nanodrop: **UNIPROT ID:** Q14807

Full Name: Isotype: kinesin family member 22

IgG Calculated MW: Immunogen Catalog Number: 665 aa, 73 kDa AG4254 Observed MW: 68-73 kDa

**Purification Method:** Antigen affinity purification Recommended Dilutions:

IP 0.5-4.0 ug for 1.0-3.0 mg of total

protein lysate IHC 1:250-1:1000

WB 1:500-1:2000

### **Applications**

**Tested Applications:** WB, IHC, IP, ELISA Cited Applications: WB, IHC, IF Species Specificity: human, mouse, rat Cited Species: human, mouse

Rabbit

Note-IHC: suggested antigen retrieval with TE buffer pH 9.0; (\*) Alternatively, antigen retrieval may be performed with citrate buffer pH 6.0

#### Positive Controls:

WB: Jurkat cells, human heart tissue, MKN-45 cells, T-47D cells

IP: HeLa cells,

IHC: human stomach cancer tissue, human breast cancer tissue, human brown disease, human cervical cancer tissue, mouse testis tissue

# **Background Information**

KIF22, also known as KID (kinesin-like DNA-binding protein), is a kinesin-like DNA-binding protein known to be involved in chromosome movement during mitosis. KIF22 is a nuclear protein regulated by SIAH-1, whose level  $fluctuate\ in\ a\ cell\ cycle-dependent\ manner,\ increasing\ during\ pre-mitotic\ phases\ and\ greatly\ decreasing\ during$ mitosis. KIF22 localizes to the nucleus of the interphase cells upon entry into mitosis and displays some punctate cytoplasmic staining. Defects in KIF22 are the cause of spondyloepimetaphyseal dysplasia with joint laxity, type 2

#### **Notable Publications**

Author	Pubmed ID	Journal	Application
Sara Bizzotto	29229923	Sci Rep	IF
Yan Guang-Rong GR	22887948	Proteomics	WB
Ze-Yuan Yu	32187050	Chin Med J (Engl)	WB,IHC

# Storage

Storage:

Store at -20°C. Stable for one year after shipment.

Storage Buffer:

PBS with 0.02% sodium azide and 50% glycerol pH 7.3.

Aliquoting is unnecessary for -20°C storage

\*\*\* 20ul sizes contain 0.1% BSA


For technical support and original validation data for this product please contact:

T: 1 (888) 4PTGLAB (1-888-478-4522) (toll free in USA), or 1(312) 455-8498 (outside USA)

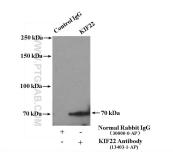
E: proteintech@ptglab.com W: ptglab.com

This product is exclusively available under Proteintech Group brand and is not available to purchase from any other manufacturer.

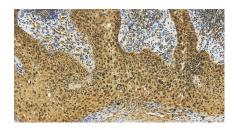
#### Selected Validation Data



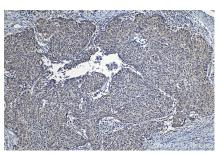
Various lysates were subjected to SDS PAGE followed by western blot with 13403-1-AP (KIF22 antibody) at dilution of 1:1000 incubated at room temperature for 1.5 hours.



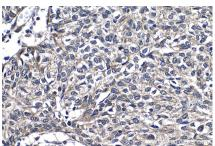
IP result of anti-KIF22 (IP:13403-1-AP, 4ug; Detection:13403-1-AP 1:300) with HeLa cells lysate



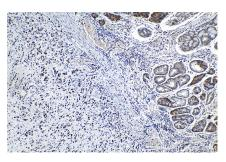
Immunohistochemical analysis of paraffinembedded human brown disease slide using 13403-1-AP (KIF22 antibody) at dilution of 1:200 (under 20x lens). Heat mediated antigen retrieval with Tris-EDTA buffer (pH 9.0).



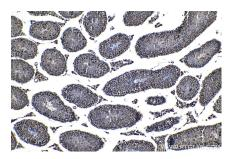
Immunohistochemical analysis of paraffinembedded human cervical cancer tissue slide using 13403-1-AP (KIF22 antibody) at dilution of 1:500 (under 10x lens). Heat mediated antigen retrieval with Tris-EDTA buffer (pH 9.0).



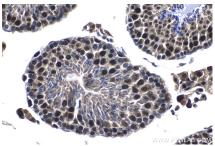
Immunohistochemical analysis of paraffinembedded human cervical cancer tissue slide using 13403-1-AP (KIF22 antibody) at dilution of 1:500 (under 40x lens). Heat mediated antigen retrieval with Tris-EDTA buffer (pH 9.0).



Immunohistochemical analysis of paraffinembedded human stomach cancer tissue slide using 13403-1-AP (KIF22 antibody) at dilution of 1:500 (under 10x lens). Heat mediated antigen retrieval with Tris-EDTA buffer (pH 9.0).



Immunohistochemical analysis of paraffinembedded mouse testis tissue slide using 13403-1-AP (KIF22 antibody) at dilution of 1:500 (under 10x lens). Heat mediated antigen retrieval with TrisEDTA buffer (pH 9.0).



Immunohistochemical analysis of paraffinembedded mouse testis tissue slide using 13403-1-AP (KIF22 antibody) at dilution of 1:500 (under 40x lens). Heat mediated antigen retrieval with Tris-EDTA buffer (pH 9.0).

Immunohistochemical analysis of paraffinembedded human stomach cancer tissue slide using 13403-1-AP (KIF22 antibody) at dilution of 1:500 (under 40x lens). Heat mediated antigen retrieval with Tris-EDTA buffer (pH 9.0).