### For Research Use Only

# COL4A3BP Polyclonal antibody

Catalog Number: 15191-1-AP

Featured Product

7 Publications



**Basic Information** 

Catalog Number: 15191-1-AP

GenBank Accession Number:

BC000102

GeneID (NCBI): Size:

150ul , Concentration: 260 ug/ml by 10087

Nanodrop and 147 ug/ml by Bradford  $\,$  UNIPROT ID:

method using BSA as the standard;

Source:

Full Name: Rabbit

collagen, type IV, alpha 3 Isotype: (Goodpasture antigen) binding

Calculated MW: Immunogen Catalog Number:

AG7277 71 kDa

Observed MW:

80-89 kDa

Q9Y5P4

**Purification Method:** 

Antigen affinity purification

Recommended Dilutions:

WB 1:2000-1:10000 IP 0.5-4.0 ug for 1.0-3.0 mg of total

protein lysate

IHC 1:50-1:500

**Applications** 

**Tested Applications:** 

WB. IP. IHC. FLISA

**Cited Applications:** 

WB

Species Specificity:

human, mouse, rat

**Cited Species:** human, mouse, rat

Note-IHC: suggested antigen retrieval with TE buffer pH 9.0; (\*) Alternatively, antigen retrieval may be performed with citrate

buffer pH 6.0

Positive Controls:

WB: mouse brain tissue, HEK-293 cells, human pancreas tissue, mouse kidney tissue, mouse pancreas

tissue, rat brain tissue IP: mouse brain tissue,

IHC: human pancreas tissue, human kidney tissue

# **Background Information**

COL4A3BP(Collagen type IV alpha-3-binding protein) is also named as CERT, STARD11. CERT extracts ceramide from the ER and carries it to the Golgi apparatus in a non-vesicular manner and that a particularly efficient cycle of CERT movement for trafficking of ceramide may proceed at membrane contact sites between the ER and the Golgi apparatus(PMID:17314061). This protein has 3 isoforms produced by alternative splicing.

#### **Notable Publications**

Author	Pubmed ID	Journal	Application
Yaling Li	33210714	Acta Biochim Biophys Sin (Shanghai)	WB
Xin Tracy Liu	36333295	Oncogenesis	WB
Birol Cabukusta	39106189	Elife	

Storage

Storage:

Store at -20°C. Stable for one year after shipment.

Storage Buffer:

PBS with 0.02% sodium azide and 50% glycerol pH 7.3.

Aliquoting is unnecessary for -20°C storage

\*\*\* 20ul sizes contain 0.1% BSA


For technical support and original validation data for this product please contact:

T: 1 (888) 4PTGLAB (1-888-478-4522) (toll free in USA), or 1(312) 455-8498 (outside USA)

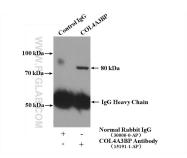
E: proteintech@ptglab.com W: ptglab.com

This product is exclusively available under Proteintech Group brand and is not available to purchase from any other manufacturer.

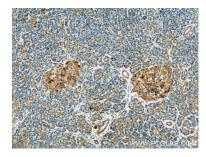
## **Selected Validation Data**



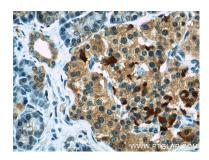
Various lysates were subjected to SDS PAGE followed by western blot with 15191-1-AP (COL4A3BP antibody) at dilution of 1:5000 incubated at room temperature for 1.5 hours.



IP result of anti-COL4A3BP (IP:15191-1-AP, 4ug; Detection:15191-1-AP 1:300) with mouse brain tissue lysate 3680ug.



Immunohistochemical analysis of paraffinembedded human pancreas slide using 15191-1-AP (COL4A3BP Antibody) at dilution of 1:50.



Immunohistochemical analysis of paraffinembedded human pancreas slide using 15191-1-AP (COL4A3BP Antibody) at dilution of 1:50.