For Research Use Only

AKR1B1 Polyclonal antibody Catalog Number:15439-1-AP Featured Product 13

Featured Product 13 Publications

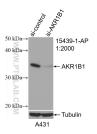


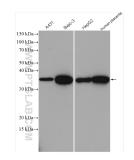
Basic Information	Catalog Number: 15439-1-AP	BC000260Antigen affinity purGeneID (NCBI):Recommended Dilu231WB 1:500-1:3000UNIPROT ID:IF/ICC 1:50-1:500			
	Size:				
	150ul , Concentration: 280 ug/ml by				
	Nanodrop and 267 ug/ml by Bradford method using BSA as the standard;				
	Source:	P15121 Full Name:			
	Rabbit	aldo-keto reductase family 1, member B1 (aldose reductase)			
	Isotype:				
	IgG	Calculated MW: 36 kDa Observed MW: 34 kDa			
	Immunogen Catalog Number:				
	AG7142				
Applications	Tested Applications:	Positive Controls:			
	WB, IF/ICC, ELISA	VVD: A431		s, LO2 cells, human l	-
	Cited Applications: WB, IHC			ells, human placenta	atissue
	Species Specificity:	IF/ICC : HepG2 cells,			
	human				
	Cited Species:				
	human, rat				
Notable Publications	Author Pub	med ID Journ	al		Application
			Med Cell Longev		WB
		20251 Biomed Pharmacother		WB	
	Yang Lu 270	36204 BMC I	4 BMC Nephrol		WB
Storage	Storage: Store at -20°C. Stable for one year af Storage Buffer: PBS with 0.02% sodium azide and 50				
	Aliquoting is unnecessary for -20°C				

For technical support and original validation data for this product please contact: T: 1 (888) 4PTGLAB (1-888-478-4522) (toll free E: proteintech@ptglab.com in USA), or 1(312) 455-8498 (outside USA) W: ptglab.com

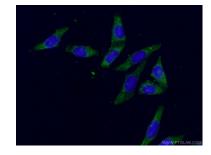
This product is exclusively available under Proteintech Group brand and is not available to purchase from any other manufacturer.

Selected Validation Data





2000; Various lysates were subjected to SDS PAGE with followed by western blot with 15439-1-AP (AKR1B1 ells. antibody) at dilution of 1:1500 incubated at room temperature for 1.5 hours.



Immunofluorescent analysis of (-20°C Ethanol) fixed HepG2 cells using 15439-1-AP (AKR1B1 antibody) at dilution of 1:50 and Alexa Fluor 488conjugated AffiniPure Goat Anti-Rabbit IgG(H+L).

