For Research Use Only

## RNF2 Polyclonal antibody

Catalog Number: 16031-1-AP

Featured Product

18 Publications




Basic Information	Catalog Number: 16031-1-AP	GenBank Accession N BC012583	umber:	Purification Meth Antigen affinity	
	Size:	GenelD (NCBI):		Recommended D	
	150ul , Concentration: 300 ug/ml by	6045		WB 1:1000-1:400	
	Nanodrop and 233 ug/ml by Bradford method using BSA as the standard;	UNIPROT ID: Q99496		IP 0.5-4.0 ug for 1.0-3.0 mg of total protein lysate	
	Source: Rabbit	Full Name: ring finger protein 2		IF/ICC 1:50-1:50	D
	Isotype: IgG	Calculated MW: 336 aa, 38 kDa			
	Immunogen Catalog Number: AG8900	Observed MW: 38 kDa			
Applications	Tested Applications:		Positive Contr	rols:	
	WB, IF/ICC, IP, ELISA	WD: N-502 (		cells, HEK-293 cells, human brain tissue,	
	WB IHC IF COLP CHIP			ells, U-937 cells	
	Species Specificity:	ecies Specificity:			
	human, mouse, rat		IF/ICC : HeLa cells,		
Background Information	Cited Species: human, mouse, rat RNF2 (also known as ding, Ring1B or l ubiquitin ligase for monoubiquitinati			•	
Background Information	human, mouse, rat RNF2 (also known as ding, Ring1B or	ion of histone H2A at ly F2 was involved in the instance, the upregulat batocellular carcinoma othelial carcinoma, as	rsine 119 (H2AK pathological pr ed expression le , melanoma, pro well as with the	119ub). Many stud ogression of multi evel of RNF2 is pos ostate cancer, brea radioresistance o	lies have ple cancers and has sitively correlated v st cancer, pancreation f lung cancer and
Background Information	human, mouse, rat RNF2 (also known as ding, Ring1B or ubiquitin ligase for monoubiquitinati demonstrated that overexpressed RN impact on their clinical features. For the occurrence and progression of hep cancer, gastric cancer, and bladder un chemoresistance of ovarian cancer (P	ion of histone H2A at ly F2 was involved in the instance, the upregulat batocellular carcinoma othelial carcinoma, as MID: 33400276). The m	rsine 119 (H2AK pathological pr ed expression le , melanoma, pro well as with the solecular weight	119ub). Many stud ogression of multi evel of RNF2 is pos ostate cancer, brea radioresistance o	lies have ple cancers and has sitively correlated v st cancer, pancreati f lung cancer and h.
	human, mouse, rat RNF2 (also known as ding, Ring1B or l ubiquitin ligase for monoubiquitinati demonstrated that overexpressed RN impact on their clinical features. For the occurrence and progression of hep cancer, gastric cancer, and bladder un chemoresistance of ovarian cancer (P Author Put	ion of histone H2A at ly F2 was involved in the instance, the upregulat batocellular carcinoma othelial carcinoma, as MID: 33400276). The m	rsine 119 (H2AK pathological pr ed expression le , melanoma, pro well as with the iolecular weight	119ub). Many stuc ogression of multi evel of RNF2 is po- state cancer, brea radioresistance o t of RNF2 is 38 kDa	lies have ple cancers and has sitively correlated v st cancer, pancreati f lung cancer and a. Application
Background Information	human, mouse, rat RNF2 (also known as ding, Ring1B or ubiquitin ligase for monoubiquitinati demonstrated that overexpressed RN impact on their clinical features. For the occurrence and progression of hep cancer, gastric cancer, and bladder un chemoresistance of ovarian cancer (P Author Put Jingyuan Sun 330	ion of histone H2A at Ly F2 was involved in the instance, the upregulat batocellular carcinoma, as othelial carcinoma, as MID: 33400276). The m omed ID Journ 087136 J Exp	rsine 119 (H2AK pathological pr ed expression le , melanoma, pro well as with the iolecular weight al Clin Cancer Res	119ub). Many stuc ogression of multi evel of RNF2 is pos ostate cancer, brea radioresistance o t of RNF2 is 38 kDa	lies have ple cancers and has sitively correlated w st cancer, pancreation f lung cancer and h.
	human, mouse, rat   RNF2 (also known as ding, Ring1B or lubiquitin ligase for monoubiquitinati demonstrated that overexpressed RN impact on their clinical features. For it the occurrence and progression of her cancer, gastric cancer, and bladder ur chemoresistance of ovarian cancer (P   Author Put   Jingyuan Sun 330   Jiwei Wang 346	ion of histone H2A at ly F2 was involved in the instance, the upregulat batocellular carcinoma othelial carcinoma, as MID: 33400276). The m bared ID Journ b87136 J Exp 570117 Bioch	rsine 119 (H2AK pathological pr ed expression le , melanoma, pro well as with the iolecular weight	119ub). Many stuc ogression of multi evel of RNF2 is pos ostate cancer, brea radioresistance o t of RNF2 is 38 kDa	lies have ple cancers and has sitively correlated w st cancer, pancreation f lung cancer and a. Application WB


For technical support and original validation data for this product please contact:T: 1 (888) 4PTGLAB (1-888-478-4522) (toll freeE: proteintech@ptglab.comin USA), or 1(312) 455-8498 (outside USA)W: ptglab.com

This product is exclusively available under Proteintech Group brand and is not available to purchase from any other manufacturer.

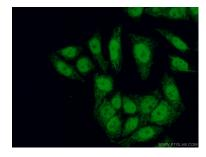
## Selected Validation Data



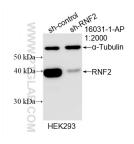
K-562 cells were subjected to SDS PAGE followed by western blot with 16031-1-AP (RNF2 Antibody) at dilution of 1:2000 incubated at room temperature for 1.5 hours.



IP result of anti-RNF2 (IP:16031-1-AP, 4ug; Detection:16031-1-AP 1:800) with K-562 cells lysate 1200ug.



Immunofluorescent analysis of (4% PFA) fixed HeLa cells using 16031-1-AP (RNF2 antibody) at dilution of 1:50 and Alexa Fluor 488-conjugated AffiniPure Goat Anti-Rabbit IgG(H+L).



WB result of RNF2 antibody (16031-1-AP; 1:2000; incubated at room temperature for 1.5 hours) with sh-Control and sh-RNF2 transfected HEK-293 cells.