For Research Use Only

TCN1 Polyclonal antibody

Catalog Number: 16078-1-AP



Basic Information

Catalog Number: GenBank Accession Number:

16078-1-AP BC018632 GeneID (NCBI): Size:

150ul , Concentration: 133 ug/ml by Nanodrop and 133 ug/ml by Bradford UNIPROT ID: method using BSA as the standard; P20061 Source: Full Name:

Rabbit transcobalamin I (vitamin B12 Isotype: binding protein, R binder family)

Calculated MW: Immunogen Catalog Number: 433 aa, 48 kDa AG9072 Observed MW:

65-70 kDa

Applications

Tested Applications: WB, IHC, ELISA

Species Specificity:

Note-IHC: suggested antigen retrieval with TE buffer pH 9.0; (*) Alternatively, antigen retrieval may be performed with citrate

buffer pH 6.0

Storage

Storage:

Store at -20°C. Stable for one year after shipment.

Storage Buffer:

PBS with 0.02% sodium azide and 50% glycerol pH 7.3.

Aliquoting is unnecessary for -20°C storage

*** 20ul sizes contain 0.1% BSA

Positive Controls:

WB: human saliva tissue,

IHC: human testis tissue, human tonsillitis tissue

Purification Method:


WB 1:1000-1:4000

IHC 1:20-1:200

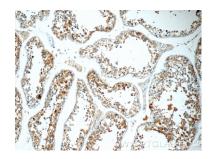
Antigen affinity purification

Recommended Dilutions:

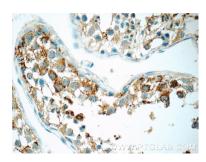
Selected Validation Data



human saliva were subjected to SDS PAGE followed by western blot with 16078-1-AP (TCN1 Antibody) at dilution of 1:2000 incubated at 4 degree celsius over night.



Immunohistochemical analysis of paraffinembedded human testis tissue slide using 16078-1-AP (TCN1 Antibody) at dilution of 1:50 (under 10x lens).



Immunohistochemical analysis of paraffinembedded human testis tissue slide using 16078-1-AP (TCN1 Antibody) at dilution of 1:50 (under 40x lens).