For Research Use Only

SAT2 Polyclonal antibody

Catalog Number: 16246-1-AP 2 Publications



Purification Method:

WB 1:1000-1:4000

IHC 1:50-1:500

Positive Controls:

WB: rat liver tissue,

IHC: human cervical cancer tissue,

Antigen affinity purification

Recommended Dilutions:

Basic Information

Catalog Number: GenBank Accession Number:

16246-1-AP BC011751 Size: GeneID (NCBI):

150ul , Concentration: 700 ug/ml by 112483
Nanodrop; UNIPROT ID:

Source: Q96F10 Rabbit Full Name:

Isotype: spermidine/spermine N1-

IgG acetyltransferase family member 2

Immunogen Catalog Number:Calculated MW:AG9179170 aa, 19 kDaObserved MW:

19 kDa

Applications

Tested Applications: WB, IHC, ELISA

Cited Applications:

WB

Species Specificity: human, mouse, rat Cited Species:

Note-IHC: suggested antigen retrieval with TE buffer pH 9.0; (*) Alternatively, antigen retrieval may be performed with citrate buffer pH 6.0

Background Information

Spermidine/spermine N1-acetyltransferase 2 (SAT2) is a short-lived polyamine catabolic enzyme inducible by polyamines and polyamine analogues. Human SAT2 contains the highly conserved acetyl-CoA-binding domain and displays coactivator function to enhance NF-κB-dependent transcription and enhances TNFα-induced NF-κB activity (PMID: 17875644). Human SAT1 and SAT2 proteins, which share 46% amino acid sequence identity and are clearly homologous, both interact with HIF-1α and both promote the ubiquitination and degradation of HIF-1α (PMID: 17011643).

Notable Publications

| Author | Pubmed ID | Journal | Application |
|---------------|-----------|-------------------|-------------|
| Yi Xian | 28578006 | Toxicol In Vitro | WB |
| Xiao-Hui Tang | 36565851 | Neuropharmacology | WB |

Storage

Storage:

Store at -20°C. Stable for one year after shipment.

Storage Buffer:

PBS with 0.02% sodium azide and 50% glycerol pH 7.3.

Aliquoting is unnecessary for -20°C storage


*** 20ul sizes contain 0.1% BSA

For technical support and original validation data for this product please contact:

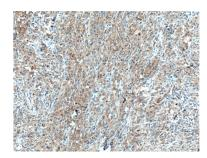
T: 1 (888) 4PTGLAB (1-888-478-4522) (toll free in USA), or 1(312) 455-8498 (outside USA)

E: proteintech@ptglab.com W: ptglab.com This product is exclusively available under Proteintech Group brand and is not available to purchase from any other manufacturer.

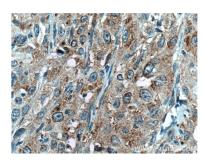
Selected Validation Data



Various lysates were subjected to SDS PAGE followed by western blot with 16246-1-AP (SAT2 antibody) at dilution of 1:2000 incubated at room temperature for 1.5 hours.



Immunohistochemical analysis of paraffinembedded human cervical cancer tissue slide using 16246-1-AP (SAT2 antibody) at dilution of 1:100 (under 10x lens. Heat mediated antigen retrieval with Tris-EDTA buffer (pH 9.0).



Immunohistochemical analysis of paraffinembedded human cervical cancer tissue slide using 16246-1-AP (SAT2 antibody) at dilution of 1:100 (under 40x lens. Heat mediated antigen retrieval with Tris-EDTA buffer (pH 9.0).