## For Research Use Only

## BHMT2 Polyclonal antibody

Catalog Number: 16351-1-AP



**Basic Information** 

Catalog Number:

16351-1-AP BC020665 GeneID (NCBI): Size:

150ul, Concentration: 300 ug/ml by 23743 Nanodrop and 233 ug/ml by Bradford UNIPROT ID: method using BSA as the standard;

Q9H2M3 Source: Full Name:

Rabbit betaine-homocysteine Isotype: methyltransferase 2 IgG Calculated MW:

363 aa, 40 kDa Immunogen Catalog Number: AG9558 Observed MW:

40-45 kDa

GenBank Accession Number:

**Purification Method:** Antigen affinity purification Recommended Dilutions:

WB 1:1000-1:6000 IHC 1:1000-1:4000

**Applications** 

**Tested Applications:** 

WB, IHC, ELISA

Species Specificity: human, mouse, rat

Note-IHC: suggested antigen retrieval with TE buffer pH 9.0; (\*) Alternatively, antigen retrieval may be performed with citrate

buffer pH 6.0

Positive Controls:

WB: mouse liver tissue, rat liver tissue

IHC: human kidney tissue,

Storage

Storage:

Store at -20°C. Stable for one year after shipment.

Storage Buffer:

PBS with 0.02% sodium azide and 50% glycerol pH 7.3.

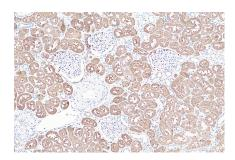
Aliquoting is unnecessary for -20°C storage

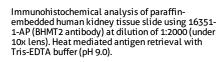
\*\*\* 20ul sizes contain 0.1% BSA


in USA), or 1(312) 455-8498 (outside USA)

E: proteintech@ptglab.com W: ptglab.com

## Selected Validation Data







mouse liver tissue were subjected to SDS PAGE followed by western blot with 16351-1-AP (BHMT2 Antibody) at dilution of 1:3000 incubated at room temperature for 1.5 hours.