For Research Use Only

MTH1 Polyclonal antibody Catalog Number: 16705-1-AP Featured Product

Featured Product






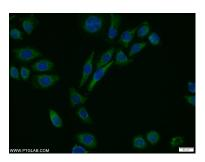
Basic Information	Catalog Number: 16705-1-AP	GenBank Accession Number: BC014618	Purification Method: Antigen affinity purification
	Size:	GenelD (NCBI):	Recommended Dilutions:
	150ul , Concentration: 800 ug/ml by		WB 1:200-1:1000
	Nanodrop;	UNIPROT ID:	IHC 1:2000-1:8000
	Source:	P36639	IF/ICC 1:10-1:100
	Rabbit	Full Name: nudix (nucleoside diphosphate linked moiety X)-type motif 1	
	lsotype: IgG		
	Immunogen Catalog Number: AG10103	Calculated MW: 179aa,20 kDa; 197aa,23 kDa	
		Observed MW: 18-24 kDa	
Applications	Tested Applications:	Positive Controls:	
	WB, IHC, IF/ICC, ELISA	WB : HepC	2 cells, HEK-293 cells, PC-3 cells
	Cited Applications:	IHC : hum	an lung cancer tissue, mouse brain tissu
	WB	IF/ICC : P	-
	Species Specificity: human, mouse, rat		
	Cited Species: human, mouse		
	Note-IHC: suggested antigen retrieval with TE buffer pH 9.0; (*) Alternatively, antigen retrieval may be performed with citrate buffer pH 6.0		
	retrieval may be performed w	vith citrate	
Background Information	retrieval may be performed w buffer pH 6.0 MTH1, also known as NUDT1 or 8-0x induced DNA damage through hydro	o-dGTPase, is an important repair e lyzing mutagenic 8-oxo-dGTP into liferative tissues, and it is localize kidative stress and its level increas	d both in the mitochondria and nucleus. ed upon oxidative stress. Increased
	retrieval may be performed w buffer pH 6.0 MTH1, also known as NUDT1 or 8-Ox induced DNA damage through hydro postmitotic neurons as well as in pro MTH1 might be a useful marker of ox expression of MTH1 were also found	o-dGTPase, is an important repair e lyzing mutagenic 8-oxo-dGTP into liferative tissues, and it is localize kidative stress and its level increas	8-oxo-dGMP. MTH1 is expressed in d both in the mitochondria and nucleus. ed upon oxidative stress. Increased
	retrieval may be performed w buffer pH 6.0 MTH1, also known as NUDT1 or 8-0x induced DNA damage through hydro postmitotic neurons as well as in pro MTH1 might be a useful marker of or expression of MTH1 were also found Author Pub	o-dGTPase, is an important repair e lyzing mutagenic 8-oxo-dGTP into liferative tissues, and it is localize cidative stress and its level increas in various cancer tissues and neuro	8-oxo-dGMP. MTH1 is expressed in d both in the mitochondria and nucleus. ed upon oxidative stress. Increased odegenerative diseases.
Background Information Notable Publications	retrieval may be performed w buffer pH 6.0 MTH1, also known as NUDT1 or 8-0x induced DNA damage through hydro postmitotic neurons as well as in pro MTH1 might be a useful marker of ox expression of MTH1 were also found Author Pub Ya Gao 292	o-dGTPase, is an important repair of lyzing mutagenic 8-oxo-dGTP into- liferative tissues, and it is localize kidative stress and its level increas in various cancer tissues and neuro med ID Journal	8-oxo-dGMP. MTH1 is expressed in d both in the mitochondria and nucleus. ed upon oxidative stress. Increased odegenerative diseases. Application WB
	retrieval may be performed w buffer pH 6.0 MTH1, also known as NUDT1 or 8-0x induced DNA damage through hydro postmitotic neurons as well as in pro MTH1 might be a useful marker of or expression of MTH1 were also found Author Pub Ya Gao 292 Xiang Wang 353	o-dGTPase, is an important repair e lyzing mutagenic 8-oxo-dGTP into iliferative tissues, and it is localize kidative stress and its level increas in various cancer tissues and neuro med ID Journal 21173 Oncotarget	8-oxo-dGMP. MTH1 is expressed in d both in the mitochondria and nucleus. ed upon oxidative stress. Increased odegenerative diseases. Application WB pinterfaces WB
	retrieval may be performed w buffer pH 6.0 MTH1, also known as NUDT1 or 8-Ox induced DNA damage through hydro postmitotic neurons as well as in pro MTH1 might be a useful marker of ox expression of MTH1 were also found Author Pub Ya Gao 292 Xiang Wang 353 Wenji Xu 390 Storage: Storage Storage Buffer:	o-dGTPase, is an important repair e lyzing mutagenic 8-oxo-dGTP into iliferative tissues, and it is localize cidative stress and its level increas in various cancer tissues and neuro med ID Journal 21173 Oncotarget 95477 Colloids Surf B Bio 75342 BMC Gastroentero	8-oxo-dGMP. MTH1 is expressed in d both in the mitochondria and nucleus. ed upon oxidative stress. Increased odegenerative diseases. Application WB pinterfaces WB
Notable Publications	retrieval may be performed w buffer pH 6.0 MTH1, also known as NUDT1 or 8-Ox induced DNA damage through hydro postmitotic neurons as well as in pro MTH1 might be a useful marker of or expression of MTH1 were also found Author Pub Ya Gao 292 Xiang Wang 353 Wenji Xu 390 Storage: Storage:	o-dGTPase, is an important repair e lyzing mutagenic 8-oxo-dGTP into iliferative tissues, and it is localize idative stress and its level increas in various cancer tissues and neuro med ID Journal 21173 Oncotarget 95477 Colloids Surf B Bio 75342 BMC Gastroentero ter shipment.	8-oxo-dGMP. MTH1 is expressed in d both in the mitochondria and nucleus. ed upon oxidative stress. Increased odegenerative diseases. Application WB pinterfaces WB

For technical support and original validation data for this product please contact: T: 1 (888) 4PTGLAB (1-888-478-4522) (toll free E: proteintech@ptglab.com in USA), or 1(312) 455-8498 (outside USA) W: ptglab.com

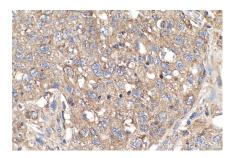
This product is exclusively available under Proteintech Group brand and is not available to purchase from any other manufacturer.

Selected Validation Data





wed Immunofluorescent analysis of PC-3 cells using ody) 16705-1-AP (MTH1 antibody) at dilution of 1:25 and ature Alexa Fluor 488-conjugated Goat Anti-Rabbit IgG(H+L).



Immunohistochemical analysis of paraffinembedded human lung cancer tissue slide using 16705-1-AP (MTH1 antibody) at dilution of 1:4000 (under 40x lens). Heat mediated antigen retrieval with Tris-EDTA buffer (pH 9.0).

