For Research Use Only

ANTXR2 Polyclonal antibody

Catalog Number:16723-1-AP

Featured Product 7 Publications




Basic Information	Catalog Number: 16723-1-AP	GenBank Accession N BC 107876	umber:	Purification Method: Antigen affinity purification
	Size:	GenelD (NCBI):		Recommended Dilutions:
	150ul , Concentration: 300 ug/ml by	118429		WB 1:500-1:1000
	Nanodrop and 253 ug/ml by Bradford method using BSA as the standard;	UNIPROT ID: P58335		IP 0.5-4.0 ug for 1.0-3.0 mg of total protein lysate
	Source:	Full Name:		IHC 1:50-1:500
	Rabbit	anthrax toxin recepto	r 2	
	Isotype:	Calculated MW:		
	IgG	54 kDa		
	Immunogen Catalog Number: AG10162	Observed MW: 55 kDa		
Applications	Tested Applications:		Positive Cont	rols:
	WB, IP, IHC, ELISA		WB : HEK-293 cells, PC-3 cells	
	Cited Applications: WB, IP, IHC, CoIP		IP : HEK-293 c	ells,
	Species Specificity: human	placenta tissue, human testis tissue, human lung tissue		
	<mark>Cited Species:</mark> Camelus bactrianus, human			
	Note-IHC: suggested antigen r TE buffer pH 9.0; (*) Alternativ retrieval may be performed w buffer pH 6.0	vely, antigen		
	ANTXR2 (anthrax toxin receptor 2), also known as CMG2 (capillary morphogenesis gene 2 protein) is a transmembrane protein that is induced during capillary morphogenesis. It contains a vWA domain that shows strong binding to laminin and collagen IV, suggesting that this protein plays a role in basement membrane matrix assembly and endothelial cell morphogenesis (PMID: 11683410; 14508707). Like its paralog TEM8 (ANTXR1), ANTXR2 also functions as a receptor for anthrax toxin. Mutations in ANTXR2 result in the allelic disorders juvenile hyaline fibromatosis and infantile systemic hyalinosis (PMID: 14508707; 12973667; 22383261).			
Background Information	transmembrane protein that is induce binding to laminin and collagen IV, s assembly and endothelial cell morph ANTXR2 also functions as a receptor f	ed during capillary mo uggesting that this pro nogenesis (PMID: 1168) or anthrax toxin. Mutat	rphogenesis. It o tein plays a rolo 3410; 14508707 ions in ANTXR2	contains a vWA domain that shows strong the in basement membrane matrix). Like its paralog TEM8 (ANTXR1), result in the allelic disorders juvenile
	transmembrane protein that is induce binding to laminin and collagen IV, s assembly and endothelial cell morph ANTXR2 also functions as a receptor f hyaline fibromatosis and infantile sy	ed during capillary mo uggesting that this pro togenesis (PMID: 1168) or anthrax toxin. Mutat stemic hyalinosis (PM	rphogenesis. It i tein plays a role 3410; 14508707 ions in ANTXR2 ID: 14508707; 1	contains a vWA domain that shows strong to basement membrane matrix). Like its paralog TEM8 (ANTXR1), result in the allelic disorders juvenile 2973667; 22383261).
	transmembrane protein that is induce binding to laminin and collagen IV, s assembly and endothelial cell morph ANTXR2 also functions as a receptor f hyaline fibromatosis and infantile sy Author Pu	ed during capillary mo uggesting that this pro logenesis (PMID: 1168; or anthrax toxin. Mutat stemic hyalinosis (PM	rphogenesis. It of tein plays a rolo 3410; 14508707 ions in ANTXR2 ID: 14508707; 1 nal	contains a vWA domain that shows strong e in basement membrane matrix). Like its paralog TEM8 (ANTXR1), result in the allelic disorders juvenile 2973667; 22383261). Application
Background Information Notable Publications	transmembrane protein that is induce binding to laminin and collagen IV, s assembly and endothelial cell morph ANTXR2 also functions as a receptor f hyaline fibromatosis and infantile sy Author Pu Muhammad U Anwar 36	ed during capillary mo uggesting that this pro togenesis (PMID: 1168) or anthrax toxin. Mutat stemic hyalinosis (PM bmed ID Jour 174556 Dev	phogenesis. It of tein plays a rolo 3410; 14508707 ions in ANTXR2 ID: 14508707; 1 nal Cell	Example 22383261). Example 2 in basement membrane matrix Example 2 in basement membrane matrix Like its paralog TEM8 (ANTXR1), result in the allelic disorders juvenile 2973667; 22383261). Application WB
	transmembrane protein that is induce binding to laminin and collagen IV, s assembly and endothelial cell morph ANTXR2 also functions as a receptor f hyaline fibromatosis and infantile sy Author Pu Muhammad U Anwar 36 Liukun Meng 33	ed during capillary mo uggesting that this pro togenesis (PMID: 1168; or anthrax toxin. Mutat stemic hyalinosis (PM bmed ID Jour 174556 Dev 749907 FASI	phogenesis. It of tein plays a rolo 3410; 14508707 ions in ANTXR2 ID: 14508707; 1 nal Cell	in basement membrane matrix). Like its paralog TEM8 (ANTXR1), result in the allelic disorders juvenile 2973667; 22383261). Application WB IHC
	transmembrane protein that is induce binding to laminin and collagen IV, s assembly and endothelial cell morph ANTXR2 also functions as a receptor f hyaline fibromatosis and infantile sy Author Pu Muhammad U Anwar 36 Liukun Meng 33	ed during capillary mo uggesting that this pro togenesis (PMID: 1168; or anthrax toxin. Mutat stemic hyalinosis (PM bmed ID Jour 174556 Dev 749907 FASI	phogenesis. It of tein plays a rolo 3410; 14508707 ions in ANTXR2 D: 14508707; 1 nal Cell	in basement membrane matrix). Like its paralog TEM8 (ANTXR1), result in the allelic disorders juvenile 2973667; 22383261). Application WB IHC
	transmembrane protein that is induce binding to laminin and collagen IV, s assembly and endothelial cell morph ANTXR2 also functions as a receptor f hyaline fibromatosis and infantile sy Author Pu Muhammad U Anwar 36 Liukun Meng 33	ed during capillary mo uggesting that this pro togenesis (PMID: 1168; or anthrax toxin. Mutat stemic hyalinosis (PM bmed ID Jour 174556 Dev 749907 FASI 610172 Proc er shipment.	phogenesis. It of tein plays a rolo 3410; 14508707 ions in ANTXR2 ID: 14508707; 1 nal Cell	in basement membrane matrix). Like its paralog TEM8 (ANTXR1), result in the allelic disorders juvenile 2973667; 22383261). Application WB IHC
Notable Publications	transmembrane protein that is induce binding to laminin and collagen IV, s assembly and endothelial cell morph ANTXR2 also functions as a receptor f hyaline fibromatosis and infantile sy Author Pu Muhammad U Anwar 36 Liukun Meng 33 Oksana A Sergeeva 30 Storage: Store at -20°C. Stable for one year aft Storage Buffer:	ed during capillary mo uggesting that this pro togenesis (PMID: 1168; or anthrax toxin. Mutaf stemic hyalinosis (PM bmed ID Jour 174556 Dev 749907 FASI 610172 Proc er shipment. % glycerol pH 7.3.	phogenesis. It of tein plays a rolo 3410; 14508707 ions in ANTXR2 ID: 14508707; 1 nal Cell	in basement membrane matrix). Like its paralog TEM8 (ANTXR1), result in the allelic disorders juvenile 2973667; 22383261). Application WB IHC

For technical support and original validation data for this product please contact: T: 1 (888) 4PTGLAB (1-888-478-4522) (toll free E: proteintech@ptglab.com in USA), or 1(312) 455-8498 (outside USA) W: ptglab.com

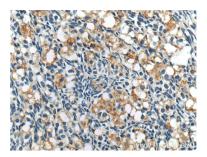
This product is exclusively available under Proteintech Group brand and is not available to purchase from any other manufacturer.

Selected Validation Data

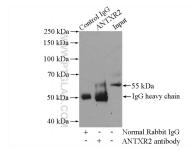




HEK-293 cells were subjected to SDS PAGE followed by western blot with 16723-1-AP (ANTXR2 Antibody) at dilution of 1:600 incubated at room temperature for 1.5 hours. Immunohistochemical analysis of paraffinembedded human ovary tissue slide using 16723-1-AP (ANTXR2 Antibody) at dilution of 1:200 (under 10x lens).



Immunohistochemical analysis of paraffinembedded human ovary tissue slide using 16723-1-AP (ANTXR2 Antibody) at dilution of 1:200 (under 40x lens).



IP result of anti-ANTXR2 (IP:16723-1-AP, 4ug; Detection:16723-1-AP 1:500) with HEK-293 cells lysate 2800ug.