For Research Use Only

DCTN6 Polyclonal antibody

Catalog Number: 16947-1-AP

Featured Product 4 Publications



Basic Information

Catalog Number: 16947-1-AP

GenBank Accession Number:

BC013175

GeneID (NCBI):

150ul, Concentration: 500 ug/ml by 10671

UNIPROT ID: 000399

Rabbit Full Name: Isotype: dynactin 6

IgG Calculated MW: Immunogen Catalog Number: 190 aa, 21 kDa

AG10561 Observed MW:

27 kDa

Purification Method:

Antigen affinity purification

Recommended Dilutions:

WB 1:600-1:4000 IP 0.5-4.0 ug for 1.0-3.0 mg of total

protein lysate IHC 1:50-1:500

Applications

Tested Applications:

WB, IHC, IP, ELISA

Cited Applications:

WB, IF, IP

Size:

Nanodrop;

Species Specificity:

human, mouse, rat

Cited Species:

human, mouse, monkey

Note-IHC: suggested antigen retrieval with TE buffer pH 9.0; (*) Alternatively, antigen retrieval may be performed with citrate

buffer pH 6.0

Positive Controls:

WB: A549 cells, mouse lung tissue, mouse testis

tissue, rat testis tissue

IP: mouse testis tissue,

IHC: mouse testis tissue, human kidney tissue, human

spleen tissue

Notable Publications

Author	Pubmed ID	Journal	Application
Samantha L Cavolo	26023088	Mol Biol Cell	WB
Md Golam Sharoar	34371284	Neurobiol Aging	WB,IF,IP
Florencia di Pietro	28803871	Curr Biol	WB

Storage


Store at -20°C. Stable for one year after shipment.

PBS with 0.02% sodium azide and 50% glycerol pH 7.3.

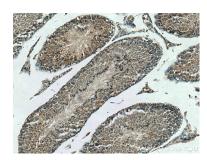
*** 20ul sizes contain 0.1% BSA

Aliquoting is unnecessary for -20°C storage

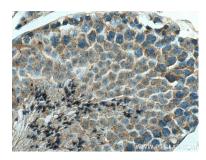
Selected Validation Data




Various lysates were subjected to SDS PAGE followed by western blot with 16947-1-AP (DCTN6 antibody) at dilution of 1:3000 incubated at room temperature for 1.5 hours.



Immunohistochemical analysis of paraffinembedded mouse testis tissue slide using 16947-1-AP (DCTN6 antibody) at dilution of 1:200 (under 10x lens). Heat mediated antigen retrieval with Tris-EDTA buffer (pH 9.0).



Immunohistochemical analysis of paraffinembedded mouse testis tissue slide using 16947-1-AP (DCTN6 antibody) at dilution of 1:200 (under 40x lens). Heat mediated antigen retrieval with Tris-EDTA buffer (pH 9.0).



IP result of anti-DCTN6 (IP:16947-1-AP, 4ug; Detection:16947-1-AP 1:500) with mouse testis tissue lysate 4800ug.