### For Research Use Only

# TCEA1 Polyclonal antibody

Catalog Number: 17825-1-AP

Featured Product

2 Publications



**Purification Method:** 

WB 1:500-1:3000

protein lysate

IHC 1:20-1:200

Antigen affinity purification

IP 0.5-4.0 ug for 1.0-3.0 mg of total

Recommended Dilutions:

**Basic Information** 

Catalog Number: GenBank Accession Number:

 17825-1-AP
 BC072460

 Size:
 Genel D (NCBI):

150ul, Concentration: 550 ug/ml by 6917 Nanodrop:

Nanodrop; UNIPROT ID:
Source: P23193
Rabbit Full Name:

Isotype: transcription elongation factor A (SII),

IgG :

Immunogen Catalog Number:Calculated MW:AG12199301 aa, 34 kDa

Observed MW: 40 kDa

**Applications** 

Tested Applications: WB, IP, IHC, ELISA Cited Applications:

W/R

Species Specificity: human, mouse, rat Cited Species: human, mouse

Note-IHC: suggested antigen retrieval with TE buffer pH 9.0; (\*) Alternatively, antigen retrieval may be performed with citrate buffer pH 6.0 Positive Controls:

WB: Sp2/0 cells, HeLa cells, SGC-7901 cells

IP: HeLa cells,

IHC: human brain tissue,

## **Background Information**

TCEA1, also named as transcription elongation factor A protein 1, is a 301 amino acid protein, which contains 1 TFIIS central domain and belongs to the TFS-II family. TCEA1 localizes in the nucleus and is necessary for efficient RNA polymerase II transcription elongation past template-encoded arresting sites. The arresting sites in DNA have the property of trapping a certain fraction of elongating RNA polymerases that pass through, resulting in locked ternary complexes. Cleavage of the nascent transcript by S-II allows the resumption of elongation from the new 3'-terminus. The calcualted molecular weight of TCEA1 is 37 kDa, but modified TCEA1 is about 37-40 kDa.

#### **Notable Publications**

Author	Pubmed ID	Journal	Application
Song You	30416857	Am J Cancer Res	WB
Shang Zhi	35637971	Int J Biol Sci	WB

Storage

Storage:

Store at -20°C. Stable for one year after shipment.

Storage Buffer:

PBS with 0.02% sodium azide and 50% glycerol pH 7.3.

Aliquoting is unnecessary for -20°C storage


\*\*\* 20ul sizes contain 0.1% BSA

For technical support and original validation data for this product please contact:

T: 1 (888) 4PTGLAB (1-888-478-4522) (toll free in USA), or 1(312) 455-8498 (outside USA)

E: proteintech@ptglab.com W: ptglab.com This product is exclusively available under Proteintech Group brand and is not available to purchase from any other manufacturer.

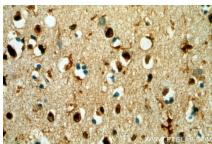
## **Selected Validation Data**



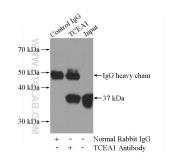
Sp2/O cells were subjected to SDS PAGE followed by western blot with 17825-1-AP (TCEA1 antibody) at dilution of 1:800 incubated at room temperature for 1.5 hours.



Immunohistochemical analysis of paraffinembedded human brain using 17825-1-AP (TCEA1 antibody) at dilution of 1:400 (under 10x lens).



Immunohistochemical analysis of paraffinembedded human brain using 17825-1-AP (TCEA1 antibody) at dilution of 1:400 (under 40x lens).



IP result of anti-TCEA1 (IP:17825-1-AP, 4ug; Detection:17825-1-AP 1:500) with HeLa cells lysate 520ug.