For Research Use Only

IFT122 Polyclonal antibody

Catalog Number: 19304-1-AP 3 Publications



Basic Information

Catalog Number:

GenBank Accession Number:

Purification Method: Antigen affinity purification

19304-1-AP Size:

GeneID (NCBI):

Recommended Dilutions:

150ul, Concentration: 260 ug/ml by

55764

WB 1:200-1:1000 IHC 1:20-1:200

Nanodrop and 220 ug/ml by Bradford UNIPROT ID:

Q9HBG6

BC004238

IF/ICC 1:200-1:800

method using BSA as the standard;

Source: Rabbit

Full Name: intraflagellar transport 122 homolog

Isotype:

(Chlamydomonas)

IgG

Calculated MW:

Immunogen Catalog Number: AG6860

Observed MW: 140 kDa

142 kDa

Applications

Tested Applications:

WB, IHC, IF/ICC, ELISA

Cited Applications:

Species Specificity:

human, mouse, canine

Cited Species:

human, mouse

Note-IHC: suggested antigen retrieval with TE buffer pH 9.0; (*) Alternatively, antigen

retrieval may be performed with citrate

buffer pH 6.0

Positive Controls:

WB: mouse testis tissue,

IHC: human testis tissue, human brain tissue, human

stomach tissue

IF/ICC: MDCK cells, hTERT-RPE1 cells

Notable Publications

Author	Pubmed ID	Journal	Application
Tooba Quidwai	34734804	Elife	WB,IF
Siew Cheng Phua	28086093	Cell	WB
Mariko Takahara	29220510	Hum Mol Genet	WB

Storage

Storage:

Store at -20°C. Stable for one year after shipment.

Storage Buffer

PBS with 0.02% sodium azide and 50% glycerol pH 7.3.

Aliquoting is unnecessary for -20°C storage

*** 20ul sizes contain 0.1% BSA

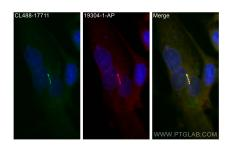
in USA), or 1(312) 455-8498 (outside USA)

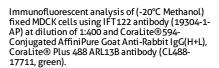
For technical support and original validation data for this product please contact: T: 1 (888) 4PTGLAB (1-888-478-4522) (toll free

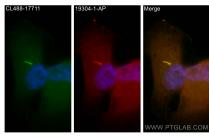
E: proteintech@ptglab.com W: ptglab.com

This product is exclusively available under Proteintech Group brand and is not available to purchase from any other manufacturer.


Selected Validation Data



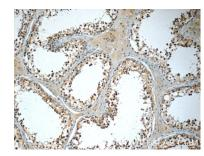




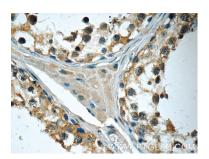
Immunofluorescent analysis of (-20°C Methanol) fixed hTERT-RPE1 cells using IFT122 antibody (19304-1-AP) at dilution of 1:400 and CoraLite® 594-Conjugated Affini Pure Goat Anti-Rabbit IgG(H+L), CoraLite® Plus 488 ARL13B antibody (CL488-17711, green).



mouse testis tissue were subjected to SDS PAGE followed by western blot with 19304-1-AP (IFT122 Antibody) at dilution of 1:300 incubated at room temperature for 1.5 hours.



Immunohistochemical analysis of paraffinembedded human testis tissue slide using 19304-1-AP (IFT122 Antibody) at dilution of 1:50 (under 10x lens).



Immunohistochemical analysis of paraffinembedded human testis tissue slide using 19304-1-AP (IFT122 Antibody) at dilution of 1:50 (under 40x lens).