For Research Use Only

## FSTL1 Polyclonal antibody Catalog Number: 20182-1-AP Featured Product

Featured Product





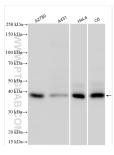
Basic Information	Catalog Number: 20182-1-AP	GenBank Accession Number: BC000055	Purification Method: Antigen affinity purification
	Size: 150ul, Concentration: 347 ug/ml by Bradford method using BSA as the standard;	GeneID (NCBI): 11167 UNIPROT ID:	Recommended Dilutions: WB 1:2000-1:10000 IP 0.5-4.0 ug for 1.0-3.0 mg of total protein lysate
	Source: Rabbit	Q12841 Full Name: follistatin-like 1	IHC 1:200-1:800
	Isotype: IgG	Calculated MW: 308 aa, 35 kDa	
	Immunogen Catalog Number: AG14057	Observed MW: 35-40 kDa	
Applications	Tested Applications:	Positive	e Controls:
	WB, IHC, IP, ELISA		780 cells, HeLa cells, human placenta tissue,
	Cited Applications: WB, IHC, IF, IP, CoIP		ells, C6 cells
	Species Specificity:		80 cells,
	human, rat		man colon tissue, human gliomas tissue, pancreas tissue, human placenta tissue, rat
	Cited Species: human, mouse, rat		ssue, rat testis tissue
	TE buffer pH 9.0; (*) Alternati		
	retrieval may be performed w buffer pH 6.0		
Background Information	retrieval may be performed w buffer pH 6.0 Follistatin-like 1 (FSTL1), initially di kDa glycoprotein with a follistatin di to be involved in the fate determinan results in several structural developr its functional importance. FSTL1 has specific anti-apoptotic and protective	scovered as a TGF-β1-induced ge omain and two non-functional ca tion and maturation of epithelial nental defects and neonatal leth been reported to exhibit both pro e effect in cardiac or renal cell in asses of 40 to 48 kD which differs	cells. Ablation of the FSTL1 gene in the mouse ality due to respiratory failure, demonstrating p- and anti-inflammatory actions, with a jury. Zwijsen et al. (1994) detected several from the 50- to 55-kD products detected by
	retrieval may be performed w buffer pH 6.0 Follistatin-like 1 (FSTL1), initially di kDa glycoprotein with a follistatin de to be involved in the fate determinat results in several structural developr its functional importance. FSTL1 has specific anti-apoptotic and protective isoforms of FSTL1 with molecular ma Tanaka et al. (1998) (OMIM). (PMID: 2	scovered as a TGF-β1-induced ge omain and two non-functional ca tion and maturation of epithelial nental defects and neonatal leth been reported to exhibit both pro e effect in cardiac or renal cell in asses of 40 to 48 kD which differs	lcium-binding motifs. FSTL1 has been reported cells. Ablation of the FSTL1 gene in the mouse ality due to respiratory failure, demonstrating p- and anti-inflammatory actions, with a jury. Zwijsen et al. (1994) detected several from the 50- to 55-kD products detected by
	retrieval may be performed w buffer pH 6.0 Follistatin-like 1 (FSTL1), initially di kDa glycoprotein with a follistatin de to be involved in the fate determinat results in several structural developr its functional importance. FSTL1 has specific anti-apoptotic and protective isoforms of FSTL1 with molecular ma Tanaka et al. (1998) (OMIM). (PMID: 2	scovered as a TGF-β1-induced ge omain and two non-functional ca tion and maturation of epithelial mental defects and neonatal leth been reported to exhibit both pro e effect in cardiac or renal cell inj ssses of 40 to 48 kD which differs 26386648; PMID: 23723173; PMID	lcium-binding motifs. FSTL1 has been reported cells. Ablation of the FSTL1 gene in the mouse ality due to respiratory failure, demonstrating o- and anti-inflammatory actions, with a jury. Zwijsen et al. (1994) detected several from the 50- to 55-kD products detected by b: 20176958).
Background Information	retrieval may be performed w buffer pH 6.0 Follistatin-like 1 (FSTL1), initially di kDa glycoprotein with a follistatin de to be involved in the fate determinar results in several structural developr its functional importance. FSTL1 has specific anti-apoptotic and protective isoforms of FSTL1 with molecular ma Tanaka et al. (1998) (OMIM). (PMID: 2 Author Pu Jean Chiou 31	scovered as a TGF-β1-induced ge omain and two non-functional ca- tion and maturation of epithelial mental defects and neonatal leth been reported to exhibit both pro- e effect in cardiac or renal cell inj asses of 40 to 48 kD which differs 26386648; PMID: 23723173; PMID bmed ID Journal	lcium-binding motifs. FSTL1 has been reported cells. Ablation of the FSTL1 gene in the mouse ality due to respiratory failure, demonstrating o- and anti-inflammatory actions, with a jury. Zwijsen et al. (1994) detected several from the 50- to 55-kD products detected by 2: 20176958). Application WB
	retrieval may be performed w buffer pH 6.0 Follistatin-like 1 (FSTL1), initially di kDa glycoprotein with a follistatin de to be involved in the fate determinat results in several structural developr its functional importance. FSTL1 has specific anti-apoptotic and protective isoforms of FSTL1 with molecular ma Tanaka et al. (1998) (OMIM). (PMID: 2 Author Pu Jean Chiou 31 Chuansha Gu 29	scovered as a TGF-β1-induced geomain and two non-functional cation and maturation of epithelial mental defects and neonatal leth been reported to exhibit both proceeffect in cardiac or renal cell injusses of 40 to 48 kD which differs 26386648; PMID: 23723173; PMID	lcium-binding motifs. FSTL1 has been reporte cells. Ablation of the FSTL1 gene in the mous ality due to respiratory failure, demonstrating o- and anti-inflammatory actions, with a jury. Zwijsen et al. (1994) detected several from the 50- to 55-kD products detected by b: 20176958). Application WB WB,IHC,IP
	retrieval may be performed w buffer pH 6.0 Follistatin-like 1 (FSTL1), initially di kDa glycoprotein with a follistatin di to be involved in the fate determinat results in several structural developa its functional importance. FSTL1 has specific anti-apoptotic and protective isoforms of FSTL1 with molecular ma Tanaka et al. (1998) (OMIM). (PMID: 2 Author Pu Jean Chiou 31 Chuansha Gu 29	scovered as a TGF-β1-induced geomain and two non-functional cation and maturation of epithelial mental defects and neonatal leth been reported to exhibit both proceed for a factor of the state of the	lcium-binding motifs. FSTL1 has been reporte cells. Ablation of the FSTL1 gene in the mous ality due to respiratory failure, demonstrating o- and anti-inflammatory actions, with a jury. Zwijsen et al. (1994) detected several from the 50- to 55-kD products detected by b: 20176958). Application WB WB,IHC,IP

T: 1 (888) 4PTGLAB (1-888-478-4522) (toll free E: proteintech@ptglab.com in USA), or 1(312) 455-8498 (outside USA)

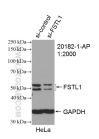
W: ptglab.com

Group brand and is not available to purchase from any other manufacturer.

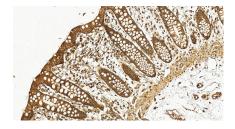
## Selected Validation Data



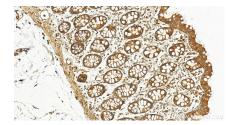
Various lysates were subjected to SDS PAGE followed by western blot with 20182-1-AP (FSTL1 antibody) at dilution of 1:5000 incubated at room temperature for 1.5 hours.



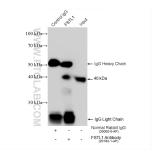
WB result of FSTL1 antibody (20182-1-AP; 1:2000; incubated at room temperature for 1.5 hours) with sh-Control and sh-FSTL1 transfected HeLa cells.



Immunohistochemical analysis of paraffinembedded human normal colon slide using 20182-1-AP (FSTL1 antibody) at dilution of 1:400 (under 20x lens). Heat mediated antigen retrieval with Tris-EDTA buffer (pH 9.0).



Immunohistochemical analysis of paraffinembedded human normal colon slide using 20182-1-AP (FSTL1 antibody) at dilution of 1:400 (under 20x lens). Heat mediated antigen retrieval with Tris-EDTA buffer (pH 9.0).



IP result of anti-FSTL1 (IP:20182-1-AP, 4ug; Detection:20182-1-AP 1:2000) with A2780 cells lysate 960 ug.