### For Research Use Only

# PKNOX2 Polyclonal antibody

Catalog Number: 20352-1-AP 2 Publications



**Basic Information** 

Catalog Number: GenBank Accession Number:

20352-1-AP BC045626 GeneID (NCBI): Size:

150ul , Concentration: 1000 ug/ml by  $\,63876$ Nanodrop and 600 ug/ml by Bradford UNIPROT ID: method using BSA as the standard; Q96KN3 Source:

Rabbit PBX/knotted 1 homeobox 2

Full Name:

Isotype: Calculated MW: 472 aa, 52 kDa Immunogen Catalog Number: Observed MW: AG14195 70 kDa, 55 kDa

**Purification Method:** Antigen affinity purification Recommended Dilutions: WB 1:500-1:1000

IHC 1:20-1:200

**Applications** 

**Tested Applications:** WB, IHC, ELISA

**Cited Applications:** WB, IF, RIP

Species Specificity: human, mouse **Cited Species:** mouse, pig

Note-IHC: suggested antigen retrieval with TE buffer pH 9.0; (\*) Alternatively, antigen retrieval may be performed with citrate buffer pH 6.0

#### Positive Controls:

WB: RAW 264.7 cells, RAW264.7 cells

IHC: human kidney tissue,

# **Background Information**

PKNOX2, PBX/knotted 1 homeobox 2, also named as PREP2, belongs to the three-amino acid loop extension (TALE) homeobox family. As it contains a DNA-binding motif, PKNOX2 may function as a nuclear transcription factor, experiments have reported the PKNOX2 protein locates to the nucleus. It was showed that highest expression of a 4kb PREP2 (PKNOX2) transcript in heart, brain, skeletal muscle, and ovary(PMID:11972344). Several years later, PKNOX2 was identified as one of the cis-regulated genes for alcohol addiction in mice, however it has not been reported to be associated with any similar phenotype in humans to date (PMID:19721000). The molecular weight of the protein may differ from the theoretical value.

#### **Notable Publications**

Author	Pubmed ID	Journal	Application
Yoshiaki Miyake	34311199	Biochem Biophys Res Commun	IF
Mengxun Li	37047747	Int J Mol Sci	WB,RIP

Storage

Store at -20°C. Stable for one year after shipment.

Storage Buffer:

PBS with 0.02% sodium azide and 50% glycerol pH 7.3.

Aliquoting is unnecessary for -20°C storage

\*\*\* 20ul sizes contain 0.1% BSA


For technical support and original validation data for this product please contact:

T: 1 (888) 4PTGLAB (1-888-478-4522) (toll free in USA), or 1(312) 455-8498 (outside USA)

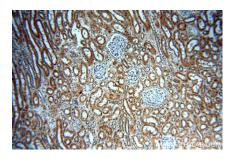
E: proteintech@ptglab.com W: ptglab.com

This product is exclusively available under Proteintech Group brand and is not available to purchase from any other manufacturer.

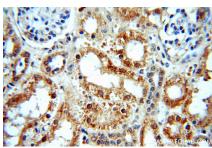
## Selected Validation Data



RAW264.7 cells were subjected to SDS PAGE followed by western blot with 20352-1-AP (PKNOX2 antibody) at dilution of 1:300 incubated at room temperature for 1.5 hours.



Immunohistochemical analysis of paraffinembedded human kidney using 20352-1-AP (PKNOX2 antibody) at dilution of 1:50 (under 10x lens).



Immunohistochemical analysis of paraffinembedded human kidney using 20352-1-AP (PKNOX2 antibody) at dilution of 1:50 (under 40x lens).