For Research Use Only

SSTR2 Polyclonal antibody

Catalog Number: 20404-1-AP 2 Publications



Basic Information

Catalog Number: GenBank Accession Number:

20404-1-AP BC019610
Size: GenelD (NCBI):

Nanodrop; UNIPROT ID:
Source: P30874
Rabbit Full Name:

150ul, Concentration: 500 ug/ml by

 Isotype:
 somatostatin receptor 2

 IgG
 Calculated MW:

 Immunogen Catalog Number:
 369 aa, 41 kDa

AG14205

Antigen affinity purification Recommended Dilutions: IHC 1:200-1:800 IF/ICC 1:200-1:800

Purification Method:

Applications

Tested Applications: IHC, IF/ICC, ELISA

Cited Applications:

IHC, IF

Species Specificity: human, mouse Cited Species: human, mouse

Note-IHC: suggested antigen retrieval with TE buffer pH 9.0; (*) Alternatively, antigen retrieval may be performed with citrate buffer pH 6.0 Positive Controls:

IHC: mouse pancreas tissue, human pancreas tissue, human kidney tissue, mouse stomach tissue

IF/ICC: Neuro-2a cells,

Background Information

Somatostatin receptor 2 (SSTR2) is a G-protein coupled membrane receptor expressed in a variety of neural and neurosecretory tissue types. In neuroendocrine tumors (NETs), in which Somatostatin receptors (SSTRs) are commonly expressed, the detection of SSTR2 expression has both diagnostic and therapeutic potential. Besides NETs, SSTR2 immunostaining can be detected in other types of tumor cells(PMID:34786053). Moreover, SSTR2 is consistently expressed in Olfactory neuroblastoma (ONB) suggesting a role for somatostatin-analog based imaging and therapy in this disease. More generally, SSTR2 may be another marker of neuroendocrine differentiation in ONB(PMID:33929681). SSTR2 has 2 isoforms with the MW of 40-41 kDa.

Notable Publications

Author	Pubmed ID	Journal	Application
Eva-Maria Klebermass	36030760	Appl Radiat Isot	IHC
Jaemyung Jang	37667395	Acta Neuropathol Commun	IF

Storage

Storage:

Store at -20°C. Stable for one year after shipment.

Storage Buffer

PBS with 0.02% sodium azide and 50% glycerol pH 7.3.

Aliquoting is unnecessary for -20°C storage

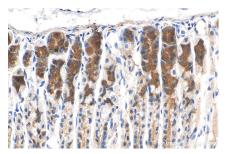
*** 20ul sizes contain 0.1% BSA

For technical support and original validation data for this product please contact:

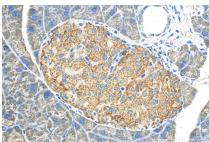
T: 1 (888) 4PTGLAB (1-888-478-4522) (toll free in USA), or 1(312) 455-8498 (outside USA)

E: proteintech@ptglab.com W: ptglab.com This product is exclusively available under Proteintech Group brand and is not available to purchase from any other manufacturer.

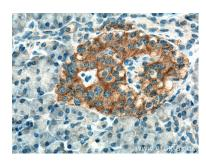
Selected Validation Data



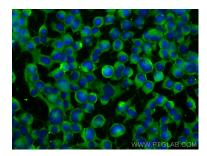
Immunohistochemical analysis of paraffinembedded mouse stomach tissue slide using 20404-1-AP (SSTR2 antibody) at dilution of 1:200 (under 40x lens). Heat mediated antigen retrieval with Tris-EDTA buffer (pH 9.0).



Immunohistochemical analysis of paraffinembedded mouse pancreas tissue slide using 20404-1-AP (SSTR2 antibody) at dilution of 1:400 (under 40x lens). Heat mediated antigen retrieval with Tris-EDTA buffer (pH 9.0).



Immunohistochemical analysis of paraffinembedded human pancreas tissue slide using 20404-1-AP (SSTR2 antibody) at dilution of 1:200 (under 40x lens). Heat mediated antigen retrieval with Tris-EDTA buffer (pH 9.0).



Immunofluorescent analysis of (-20°C Ethanol) fixed Neuro-2a cells using SSTR2 antibody (20404-1-AP) at dilution of 1:400 and CoraLite® 488-Conjugated AffiniPure Goat Anti-Rabbit IgG(H+L) (SA00013-2).