For Research Use Only

## DCLK1 Polyclonal antibody Catalog Number:21699-1-AP Featured Product

Featured Product 11 Publications




Basic Information	Catalog Number:	GenBank Accession Number:	Purification Method:
	21699-1-AP	BC152456	Antigen affinity purification
	Size:	GenelD (NCBI):	Recommended Dilutions:
	150ul , Concentration: 600 ug/ml by Nanodrop and 333 ug/ml by Bradford	9201	WB 1:500-1:3000 IP 0.5-4.0 ug for 1.0-3.0 mg of total
	method using BSA as the standard;	015075	protein lysate
	Source:	Full Name:	IHC 1:200-1:800
	Rabbit	doublecortin-like kinase 1	IF-P 1:50-1:500
	Isotype:	Calculated MW:	
	lgG	729 aa, 81 kDa	
	Immunogen Catalog Number:	Observed MW:	
	AG16292	48 kDa, 82 kDa	
Applications	Tested Applications: Positive Controls:		
	WB, IHC, IF-P, IP, ELISA WB : rat l		brain tissue, human brain tissue, mouse bra
	Cited Applications: WB, IHC, IF, IP	tissue	rain tissue,
	Species Specificity: human, mouse, rat		nan pancreas cancer tissue,
	Cited Species:	IF-P : mo	ouse brain tissue,
	human, mouse		
	with TE buffer pH 9.0; (*) A antigen retrieval may be p	erformed	
	with citrate buffer pH 6.0		
Background Information	DCLK1 (Serine/threonine-protein kin: CAMK Ser/Thr protein kinase family. and it also has microtubule-polymeri 11124993). It plays a unique role in n proliferation and their radial process	It is a microtubule-associated ki zing activity that is independent nitotic spindle integrity during ea stability. DCLK1 is a unique marl 3202126). This protein has 4 isof	nase that can undergo autophosphorylation of its protein kinase activity (PMID: arly neurogenesis in radial glial cell ker for distinguishing tumor stem cells from
	DCLK1 (Serine/threonine-protein kin CAMK Ser/Thr protein kinase family. and it also has microtubule-polymeri 11124993). It plays a unique role in n proliferation and their radial process intestinal normal stem cells (PMID: 2 molecular weight of 82 kDa, 81 kDa, a	It is a microtubule-associated ki zing activity that is independent nitotic spindle integrity during ea stability. DCLK1 is a unique marl 3202126). This protein has 4 isof	nase that can undergo autophosphorylation of its protein kinase activity (PMID: arly neurogenesis in radial glial cell ker for distinguishing tumor stem cells from
	DCLK1 (Serine/threonine-protein kinc CAMK Ser/Thr protein kinase family. and it also has microtubule-polymeri 11124993). It plays a unique role in n proliferation and their radial process intestinal normal stem cells (PMID: 2 molecular weight of 82 kDa, 81 kDa, 4 Author Pubr	It is a microtubule-associated ki zing activity that is independent nitotic spindle integrity during ea stability. DCLK1 is a unique marl 3202126). This protein has 4 isof 47 kDa and 48 kDa.	nase that can undergo autophosphorylation of its protein kinase activity (PMID: arly neurogenesis in radial glial cell ker for distinguishing tumor stem cells from orms produced by alternative splicing with
	DCLK1 (Serine/threonine-protein kin: CAMK Ser/Thr protein kinase family. and it also has microtubule-polymeri 11124993). It plays a unique role in n proliferation and their radial process intestinal normal stem cells (PMID: 2 molecular weight of 82 kDa, 81 kDa, 4 Author Pub Kai Lu 315	It is a microtubule-associated ki zing activity that is independent nitotic spindle integrity during ea stability. DCLK1 is a unique marl 3202126). This protein has 4 isof 47 kDa and 48 kDa.	nase that can undergo autophosphorylation of its protein kinase activity (PMID: arly neurogenesis in radial glial cell ker for distinguishing tumor stem cells from orms produced by alternative splicing with Application
	DCLK1 (Serine/threonine-protein kinc CAMK Ser/Thr protein kinase family. and it also has microtubule-polymeri 11124993). It plays a unique role in m proliferation and their radial process intestinal normal stem cells (PMID: 2 molecular weight of 82 kDa, 81 kDa, 4 Author Pub Kai Lu 3150 Mahan Si 362	It is a microtubule-associated ki zing activity that is independent nitotic spindle integrity during ea stability. DCLK1 is a unique marl 3202126). This protein has 4 isof 47 kDa and 48 kDa. med ID Journal 52534 J Gastroenterol	nase that can undergo autophosphorylation of its protein kinase activity (PMID: arly neurogenesis in radial glial cell ker for distinguishing tumor stem cells from orms produced by alternative splicing with Application WB
Notable Publications	DCLK1 (Serine/threonine-protein kinc CAMK Ser/Thr protein kinase family. and it also has microtubule-polymeri 11124993). It plays a unique role in m proliferation and their radial process intestinal normal stem cells (PMID: 2 molecular weight of 82 kDa, 81 kDa, 4 Author Pub Kai Lu 3150 Mahan Si 362	It is a microtubule-associated ki zing activity that is independent nitotic spindle integrity during ea stability. DCLK1 is a unique marl 3202126). This protein has 4 isof 47 kDa and 48 kDa. med ID Journal 52534 J Gastroenterol 10463 Cell Biosci	nase that can undergo autophosphorylation of its protein kinase activity (PMID: arly neurogenesis in radial glial cell (er for distinguishing tumor stem cells from orms produced by alternative splicing with Application WB WB
Notable Publications	DCLK1 (Serine/threonine-protein kinc CAMK Ser/Thr protein kinase family. and it also has microtubule-polymeri 11124993). It plays a unique role in m proliferation and their radial process intestinal normal stem cells (PMID: 2 molecular weight of 82 kDa, 81 kDa, 4 Author Pub Kai Lu 3150 Mahan Si 362 Lanqing Wang 3553 Storage: Store at -20°C. Stable for one year aft Storage Buffer:	It is a microtubule-associated ki zing activity that is independent nitotic spindle integrity during ea stability. DCLK1 is a unique marl 3202126). This protein has 4 isof 47 kDa and 48 kDa. med ID Journal 52534 J Gastroenterol 10463 Cell Biosci 22902 Clin Transl Med er shipment.	nase that can undergo autophosphorylation of its protein kinase activity (PMID: arly neurogenesis in radial glial cell (er for distinguishing tumor stem cells from orms produced by alternative splicing with Application WB WB
Notable Publications	DCLK1 (Serine/threonine-protein kind CAMK Ser/Thr protein kinase family. and it also has microtubule-polymeri 11124993). It plays a unique role in m proliferation and their radial process intestinal normal stem cells (PMID: 2 molecular weight of 82 kDa, 81 kDa, 7 Author Pub Kai Lu 3150 Mahan Si 3622 Lanqing Wang 3553 Storage: Stora at -20°C. Stable for one year aft Storage Buffer: PBS with 0.02% sodium azide and 50	It is a microtubule-associated ki zing activity that is independent nitotic spindle integrity during ea stability. DCLK1 is a unique marl 3202126). This protein has 4 isof 47 kDa and 48 kDa. med ID Journal 52534 J Gastroenterol 10463 Cell Biosci 22902 Clin Transl Med er shipment. % glycerol pH 7.3.	nase that can undergo autophosphorylation of its protein kinase activity (PMID: arly neurogenesis in radial glial cell (er for distinguishing tumor stem cells from orms produced by alternative splicing with Application WB WB
Background Information Notable Publications Storage	DCLK1 (Serine/threonine-protein kinc CAMK Ser/Thr protein kinase family. and it also has microtubule-polymeri 11124993). It plays a unique role in m proliferation and their radial process intestinal normal stem cells (PMID: 2 molecular weight of 82 kDa, 81 kDa, 4 Author Pub Kai Lu 3150 Mahan Si 362 Lanqing Wang 3553 Storage: Store at -20°C. Stable for one year aft Storage Buffer:	It is a microtubule-associated ki zing activity that is independent nitotic spindle integrity during ea stability. DCLK1 is a unique marl 3202126). This protein has 4 isof 47 kDa and 48 kDa. med ID Journal 52534 J Gastroenterol 10463 Cell Biosci 22902 Clin Transl Med er shipment. % glycerol pH 7.3.	arly neurogenesis in radial glial cell ker for distinguishing tumor stem cells from orms produced by alternative splicing with Application WB WB

T: 1 (888) 4PTGLAB (1-888-478-4522) (toll free in USA), or 1(312) 455-8498 (outside USA)

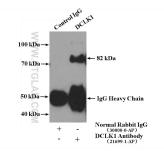
E: proteintech@ptglab.com W: ptglab.com

Group brand and is not available to purchase from any other manufacturer.

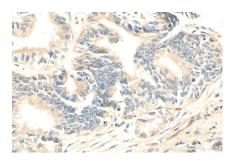
## Selected Validation Data



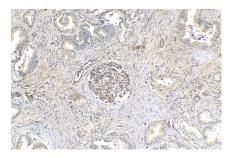
rat brain tissue were subjected to SDS PAGE followed by western blot with 21699-1-AP (DCLK1 Antibody) at dilution of 1:1500 incubated at room temperature for 1.5 hours.



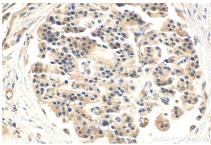
IP result of anti-DCLK1 (IP:21699-1-AP, 4ug; Detection:21699-1-AP 1:1000) with rat brain tissue lysate 4000ug.



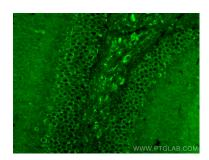
Immunohistochemical analysis of paraffinembedded human pancreas cancer tissue slide using 21699-1-AP (DCLK1 antibody) at dilution of 1:400 (under 40x lens). Heat mediated antigen retrieval with Tris-EDTA buffer (pH 9.0).



Immunohistochemical analysis of paraffinembedded human pancreas cancer tissue slide using 21699-1-AP (DCLK1 antibody) at dilution of 1:400 (under 10x lens). Heat mediated antigen retrieval with Tris-EDTA buffer (pH 9.0).



Immunohistochemical analysis of paraffinembedded human pancreas cancer tissue slide using 21699-1-AP (DCLK1 antibody) at dilution of 1:400 (under 40x lens). Heat mediated antigen retrieval with Tris-EDTA buffer (pH 9.0).



Immunofluorescent analysis of (4% PFA) fixed mouse brain tissue using DCLK1 antibody (21699-1-AP) at dilution of 1:200 and CoraLite®488-Conjugated AffiniPure Goat Anti-Rabbit IgG(H+L).