For Research Use Only

C4orf49 Polyclonal antibody

Catalog Number: 22569-1-AP



Purification Method:

WB 1:500-1:2000

IHC 1:20-1:200

Antigen affinity purification

Recommended Dilutions:

Basic Information

Catalog Number: GenBank Accession Number:

22569-1-AP BC104174 GeneID (NCBI): Size: 150ul, Concentration: 900 ug/ml by 84709

Nanodrop and 433 ug/ml by Bradford $\,$ UNIPROT ID: method using BSA as the standard; Q8TDB4 Source: Full Name:

Rabbit chromosome 4 open reading frame 49

Isotype: Calculated MW: 240 aa, 25 kDa Immunogen Catalog Number: Observed MW: AG16552 33-36 kDa

Applications

Positive Controls: **Tested Applications:**

WB, IHC, ELISA WB: A2780 cells, A549 cells, SKOV-3 cells Species Specificity: IHC: human ovary tissue, human testis tissue human, mouse

Note-IHC: suggested antigen retrieval with TE buffer pH 9.0; (*) Alternatively, antigen retrieval may be performed with citrate buffer pH 6.0

Background Information

The protein MGARP, also named as C4ORF49, CESP1, HUMMR, OSAP and GS3582, plays a role in the trafficking of mitochondria along microtubules. It regulates the kinesin-mediated axonal transport of mitochondria to nerve $terminals\ along\ microtubules\ during\ hypoxia.\ MGARP\ is\ localized\ to\ the\ mitochondria\ in\ cultured\ human\ CE,\ and\ its$ N-terminal seems to be processed after mitochondrial import. The MW of MGARP is about 33-36 kDa(PMID: 16565373).

Storage

Storage:

Store at -20°C. Stable for one year after shipment.

Storage Buffer:

PBS with 0.02% sodium azide and 50% glycerol pH 7.3.

Aliquoting is unnecessary for -20°C storage


*** 20ul sizes contain 0.1% BSA

in USA), or 1(312) 455-8498 (outside USA)

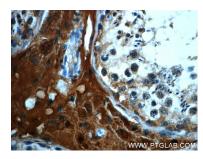
E: proteintech@ptglab.com W: ptglab.com

This product is exclusively available under Proteintech Group brand and is not available to purchase from any other manufacturer.

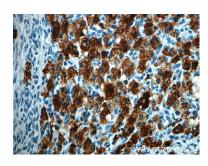
Selected Validation Data



A2780 cells were subjected to SDS PAGE followed by western blot with 22569-1-AP (C4orf49 antibody) at dilution of 1:1000 incubated at room temperature for 1.5 hours.



Immunohistochemical analysis of paraffinembedded human testis slide using 22569-1-AP (C4orf49 Antibody) at dilution of 1:50.



Immunohistochemical analysis of paraffinembedded human ovary slide using 22569-1-AP (C4orf49 Antibody) at dilution of 1:50.