For Research Use Only

SPRY4 Polyclonal antibody

Catalog Number:22765-1-AP

Featured Product

6 Publications



Basic Information

Catalog Number: GenBank Accession Number:

22765-1-AP BC125095
Size: GeneID (NCBI):

150ul , Concentration: 700 ug/ml by 81848
Nanodrop and 313 ug/ml by Bradford UNIPROT ID: method using BSA as the standard; Q9C004
Source: CILI Name of the Standard of the Sta

Source: Full Name:
Rabbit sprouty homolog 4 (Drosophila)

Isotype: Calculated MW:
IgG 299 aa, 33 kDa
Immunogen Catalog Number: Observed MW:
AG18574 35-38 kDa

Purification Method: Antigen affinity purification Recommended Dilutions: WB 1:500-1:2000

IHC 1:50-1:500

Positive Controls:

IHC: mouse liver tissue,

WB: A375 cells,

Applications

Tested Applications:

WB, IHC, ELISA

Cited Applications:

WB, IHC, IF

Species Specificity:

human

Cited Species:

human

Note-IHC: suggested antigen retrieval with TE buffer pH 9.0; (*) Alternatively, antigen retrieval may be performed with citrate buffer pH 6.0

Background Information

SPRY4, also named as Protein sprouty homolog 4, is a 299 amino acid protein, which contains one SPR (sprouty) domain and belongs to the sprouty family. SPRY4 Suppresses the INS receptor and EGFR-transduced MAPK signaling pathway, but does not inhibit MAPK activation by a constitutively active mutant Ras. Probably impairs the formation of GTP-Ras. SPRY4 has a cellular function to regulate the actin cytoskeleton, independent of its inhibitory activity on the Ras/MAP kinase signalling. SPRY1, SPRY2, SPRY3, SPRY4, are central and complex regulators of the receptor tyrosine kinase (RTK) signalling pathway.

Notable Publications

Author	Pubmed ID	Journal	Application
Na Li	36082406	Adipocyte	WB
Jing Li	31645544	Cell Death Dis	WB,IHC
Shini Liu	34464356	J Clin Invest	WB

Storage

Storage:

Store at -20°C. Stable for one year after shipment.

Storage Buffer:

PBS with 0.02% sodium azide and 50% glycerol pH 7.3.

Aliquoting is unnecessary for -20°C storage

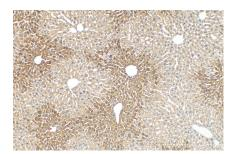
*** 20ul sizes contain 0.1% BSA

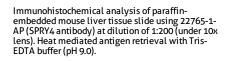
For technical support and original validation data for this product please contact:

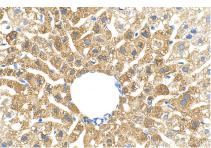
T: 1 (888) 4PTGLAB (1-888-478-4522) (toll free in USA), or 1(312) 455-8498 (outside USA)

E: proteintech@ptglab.com W: ptglab.com This product is exclusively available under Proteintech Group brand and is not available to purchase from any other manufacturer.


Selected Validation Data







Immunohistochemical analysis of paraffinembedded mouse liver tissue slide using 22765-1-AP (SPRY4 antibody) at dilution of 1:200 (under 40x lens). Heat mediated antigen retrieval with Tris-EDTA buffer (pH 9.0).



A375 cells were subjected to SDS PAGE followed by western blot with 22765-1-AP (SPRY4 Antibody) at dilution of 1:1000 incubated at room temperature for 1.5 hours.