For Research Use Only

## CCT2 Polyclonal antibody

Catalog Number:24896-1-AP

Featured Product






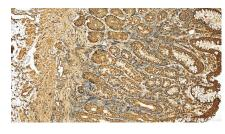
Basic Information	Catalog Number: 24896-1-AP Size:	GenBank Accession Number: BC113516 GenelD (NCBI):	Purification Method: Antigen affinity purification Recommended Dilutions:	
	150ul , Concentration: 700 ug/ml by Nanodrop;		WB 1:500-1:2000 IHC 1:50-1:500 IF/ICC 1:200-1:800	
		UNIPROT ID:		
	Source: Rabbit	P78371	IF/ICC 1:200-1:800	
		Full Name: chaperonin containing TCP1, subunit 2 (beta)		
	Isotype: IgG			
	Immunogen Catalog Number: AG19264	Calculated MW: 535 aa, 57 kDa		
		Observed MW: 50-58 kDa		
Applications	Tested Applications:	Positive Controls: WB : mouse testis tissue, NIH/3T3 cells, Jurkat cells IHC : human stomach tissue,		
	WB, IHC, IF/ICC, ELISA			
	Cited Applications: WB, IF, IP			
	Species Specificity: human, mouse	IF/ICC : NIH/3T3 cells,		
	Cited Species: human, mouse			
	Note-IHC: suggested antigen retrieval with TE buffer pH 9.0; (*) Alternatively, antigen retrieval may be performed with citrate buffer pH 6.0			
Background Information	CCT2 is a gene encoding a molecular chaperone that is a member of the chaperonin-containing TCP1 complex (CCT), also known as the TCP1 ring complex (TRiC). The switch of CCT2's role from a chaperonin to a specific aggrephagy receptor is achieved by CCT2 monomer formation. CCT2 functions independently of ubiquitin and the TRiC complex to facilitate the autophagic clearance of solid protein aggregates. CCT2 has 2 isoforms with a molecular mass of 53 and 57 kDa. (PMID: 35699934)			
Notable Publications	Author Put	omed ID Journal	Application	
Notable Publications		513225 Pharmacol Res	Application WB	
Notable Publications	Jiale Zhu 355			
Notable Publications	Jiale Zhu 355 Yu-Cheng Zhang 334	513225 Pharmacol Res	WB	
Notable Publications Storage	Jiale Zhu 355 Yu-Cheng Zhang 334	ter shipment. 20% glycerol pH 7.3.	WB WB, IF	

For technical support and original validation data for this product please contact:T: 1 (888) 4PTGLAB (1-888-478-4522) (toll free<br/>in USA), or 1(312) 455-8498 (outside USA)E: proteintech@ptglab.comW: ptglab.com

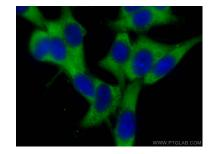
This product is exclusively available under Proteintech Group brand and is not available to purchase from any other manufacturer.

## **Selected Validation Data**





Immunohistochemical analysis of paraffinembedded human stomach tissue slide using 24896-1-AP (CCT2 antibody) at dilution of 1:200 (under 20x lens). Heat mediated antigen retrieval with Tris-EDTA buffer (pH 9.0).



Immunofluorescent analysis of (-20°C Methanol) fixed NIH/3T3 cells using CCT2 antibody (24896-1-AP) at dilution of 1:400 and CoraLite®488-Conjugated AffiniPure Goat Anti-Rabbit IgG(H+L).

mouse testis tissue were subjected to SDS PAGE followed by western blot with 24896-1-AP (CCT2 Antibody) at dilution of 1:1000 incubated at room temperature for 1.5 hours.