For Research Use Only

ST8SIA1 Polyclonal antibody

Catalog Number:24918-1-AP

Featured Product


9 Publications



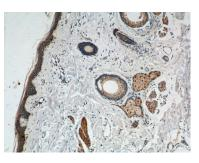
Catalog Number: GenBank Accession Number: **Purification Method: Basic Information** 24918-1-AP BC 126162 Antigen affinity purification GenelD (NCBI): Recommended Dilutions: Size: 150ul , Concentration: 450 ug/ml by 6489 WB 1:2000-1:16000 Nanodrop: IHC 1:50-1:500 UNIPROT ID: Source Q92185 Rabbit Full Name: Isotype ST8 alpha-N-acetyl-neuraminide alpha-2,8-sialyltransferase 1 lgG Immunogen Catalog Number: Calculated MW: AG20429 356 aa. 41 kDa **Observed MW:** 43 kDa **Applications Tested Applications:** Positive Controls: WB, IHC, ELISA WB: A431 cells, SH-SY5Y cells, MDA-MB-453s cells, **Cited Applications:** A375 cells, MCF-7 cells WB, IHC, IF IHC : human skin tissue, Species Specificity: human **Cited Species:** human, mouse Note-IHC: suggested antigen retrieval with TE buffer pH 9.0; (*) Alternatively, antigen retrieval may be performed with citrate buffer pH 6.0 **Background Information** ST8SIA1 is a member of the ST family involved in the production of gangliosides. ST8SIA1 is strongly expressed in melanoma cell lines, adult and fetal brain, and to a lesser extent in adult and fetal lung. The abnormal expression of ST8SIA1 has been demonstrated to influence the metastasis of triple-negative breast cancer. (PMID: 34429775) **Notable Publications** Author Pubmed ID Journal Application Norihiko Sasaki 36313564 Front Cell Dev Biol WB Huihui Ren Front Physiol IHC 36267574 Romela Irene Ramos 32358995 Mol Oncol IF Storage Storage: Store at -20°C. Stable for one year after shipment. Storage Buffer PBS with 0.02% sodium azide and 50% glycerol pH 7.3. Aliquoting is unnecessary for -20°C storage *** 20ul sizes contain 0.1% BSA

For technical support and original validation data for this product please contact: T: 1 (888) 4PTGLAB (1-888-478-4522) (toll free E: proteintech@ptglab.com in USA), or 1(312) 455-8498 (outside USA) W: ptglab.com This product is exclusively available under Proteintech Group brand and is not available to purchase from any other manufacturer.

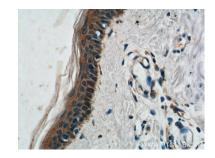
Selected Validation Data



Various lysates were subjected to SDS PAGE followed by western blot with 24918-1-AP (ST8SIA1 antibody) at dilution of 1:8000 incubated at room temperature for 1.5 hours.



Immunohistochemical analysis of paraffinembedded human skin tissue slide using 24918-1-AP (ST8SIA1 Antibody) at dilution of 1:200 (under 10x lens).



Immunohistochemical analysis of paraffinembedded human skin tissue slide using 24918-1-AP (ST8SIA1 Antibody) at dilution of 1:200 (under 40x lens).