For Research Use Only

MARVELD3 Polyclonal antibody

Catalog Number: 25667-1-AP 3 Publications



Basic Information

Catalog Number:

GenBank Accession Number:

Purification Method: Antigen affinity purification

25667-1-AP Size:

Source:

GeneID (NCBI):

Recommended Dilutions:

150ul, Concentration: 900 ug/ml by

91862

BC013376

WB 1:500-1:2000 IHC 1:500-1:2000 IF/ICC 1:50-1:500

Nanodrop and 320 ug/ml by Bradford $\,$ UNIPROT ID: method using BSA as the standard;

Q96A59 Full Name:

Rabbit MARVEL domain containing 3

Isotype Calculated MW: 401 aa, 45 kDa Immunogen Catalog Number: Observed MW: AG22492 40 kDa

Applications

Tested Applications:

WB, IHC, IF/ICC, ELISA

Cited Applications:

WB

Species Specificity:

human **Cited Species:**

human

Note-IHC: suggested antigen retrieval with TE buffer pH 9.0; (*) Alternatively, antigen retrieval may be performed with citrate

buffer pH 6.0

Positive Controls:

WB: COLO 320 cells,

IHC: human kidney tissue,

IF/ICC: Caco-2 cells,

Background Information

MARVELD3 (MARVEL domain-containing protein 3), a four-span transmembrane protein of about 40 kDa, is a tight junction-associated transmembrane protein of the occludin family (PMID: 20028514). MARVELD3 functions as a determinant of epithelial paracellular permeability properties. It has been reported that MARVELD3 couples tight junctions to the MEKK1-JNK pathway to regulate cell behavior and survival (PMID: 24567356).

Notable Publications

Author	Pubmed ID	Journal	Application
Ha-Young Park	36529213	Int J Biol Macromol	WB
Jinming Cao	39434056	Mol Med	WB
Ha-Young Park	36700348	FEBS Open Bio	WB

Storage

Store at -20°C. Stable for one year after shipment.

Storage Buffer

PBS with 0.02% sodium azide and 50% glycerol

Aliquoting is unnecessary for -20°C storage

*** 20ul sizes contain 0.1% BSA


For technical support and original validation data for this product please contact:

T: 1 (888) 4PTGLAB (1-888-478-4522) (toll free in USA), or 1(312) 455-8498 (outside USA)

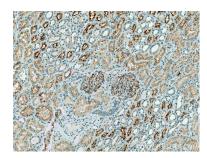
E: proteintech@ptglab.com W: ptglab.com

This product is exclusively available under Proteintech Group brand and is not available to purchase from any other manufacturer.

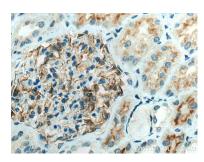
Selected Validation Data



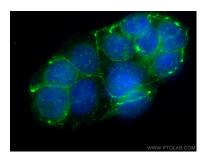
COLO 320 cells were subjected to SDS PAGE followed by western blot with 25667-1-AP (MARVELD3 Antibody) at dilution of 1:1000 incubated at room temperature for 1.5 hours.



Immunohistochemical analysis of paraffinembedded human kidney tissue slide using 25667-1-AP (MARVELD3 antibody) at dilution of 1:1000 (under 10x lens). Heat mediated antigen retrieval with Tris-EDTA buffer (pH 9.0).



Immunohistochemical analysis of paraffinembedded human kidney tissue slide using 25667-1-AP (MARVELD3 antibody) at dilution of 1:1000 (under 40x lens). Heat mediated antigen retrieval with Tris-EDTA buffer (pH 9.0).



Immunofluorescent analysis of (-20°C Ethanol) fixed Caco-2 cells using MARVELD3 antibody (25667-1-AP) at dilution of 1:200 and CoraLite@488-Conjugated Goat Anti-Rabbit IgG(H+L).