



IHCeasy CACYBP Ready-To-Use IHC Kit

Catalog Number: KHC0868

General Information

Sample type: FFPE tissue Cited sample type: Reactivity: Human, Mouse, Rat Cited Reactivity: Assay type: Immunohistochemistry Primary antibody type: Rabbit Polyclonal

Secondary antibody type: Polymer-HRP-Goat anti-Rabbit

Kit Component

Component	Size	Concentration
Antigen Retrieval Buffer	100 mL	50×
Washing Buffer	100 mL ×2	20×
Blocking Buffer	5 mL	RTU
Primary Antibody	5 mL	RTU
Secondary Antibody	5 mL	RTU
Chromogen Component A	0.2 mL	RTU
Chromogen Component B	4 mL	RTU
Signal Enhancer	5 mL	RTU
Counter Staining Reagent	5 mL	RTU
Mounting Media	5 mL	RTU
Control Slide	1 slide (Optional)	FFPE
Datasheet	1 Copy	
Manual	1 Copy	

Storage Instructions

All the reagents are stored at 2-8°C. The kit is stable for 6 months from the date of receipt.

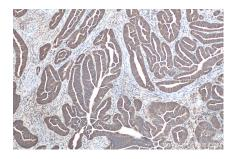
Background

CACYBP(Calcyclin-binding protein) is also named as \$100A6BP, SIP. It is a new target that can interact with \$100 proteins, including \$100A6, \$100A1, \$100B, and \$100P, but not to \$100A4, calbindin D, parvalbumin or calmodulin. It may be involved in calcium-dependent ubiquitination and subsequent proteasomal degradation of target proteins and probably serves as a molecular bridge in ubiquitin E3 complexe. It has 2 isoforms produced by alternative splicing and can exist as a dimer.


Synonyms

CACYBP, calcyclin binding protein, GIG5, hCacyBP, PNAS 107, RP1 102G20.6, S100A6 binding protein, S100A6BP, Siah interacting protein, SIP

Selected Validation Data



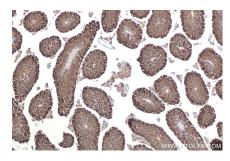
Immunohistochemical analysis of paraffinembedded human colon cancer tissue slide using KHC0868 (CACYBP IHC Kit).



Immunohistochemical analysis of paraffinembedded human lung cancer tissue slide using KHC0868 (CACYBP IHC Kit).



Immunohistochemical analysis of paraffinembedded mouse brain tissue slide using KHC0868 (CACYBP IHC Kit).



Immunohistochemical analysis of paraffinembedded mouse testis tissue slide using KHC0868 (CACYBP IHC Kit).



Immunohistochemical analysis of paraffinembedded rat brain tissue slide using KHC0868 (CACYBP IHC Kit).