



IHCeasy ALDH9A1 Ready-To-Use IHC Kit

Catalog Number: KHC0887

General Information

Sample type: FFPE tissue Cited sample type: Reactivity: Human Cited Reactivity: Assay type: Immunohistochemistry Primary antibody type: Rabbit Polyclonal

Secondary antibody type: Polymer-HRP-Goat anti-Rabbit

Kit Component

Component	Size	Concentration
Antigen Retrieval Buffer	100 mL	50×
Washing Buffer	100 mL ×2	20×
Blocking Buffer	5 mL	RTU
Primary Antibody	5 mL	RTU
Secondary Antibody	5 mL	RTU
Chromogen Component A	0.2 mL	RTU
Chromogen Component B	4 mL	RTU
Signal Enhancer	5 mL	RTU
Counter Staining Reagent	5 mL	RTU
Mounting Media	5 mL	RTU
Control Slide	1 slide (Optional)	FFPE
Datasheet	1 Copy	
Manual	1 Copy	

Storage Instructions

All the reagents are stored at 2-8°C. The kit is stable for 6 months from the date of receipt.

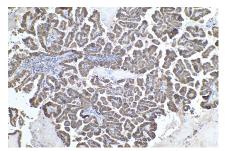
Background

Aldehyde dehydrogenase 9 family member A1(ALDH9A1), belongs to the aldehyde dehydrogenase family of proteins. ALDH9A1 has a high activity for oxidation of gamma-aminobutyraldehyde and other amino aldehydes. ALDH9A1 catalyzes the dehydrogenation of gamma-aminobutyraldehyde to gamma-aminobutyric acid.


Synonyms

ALDH4, ALDH7, ALDH9, ALDH9A1, E3, TMABADH


Selected Validation Data



Immunohistochemical analysis of paraffinembedded human thyroid cancer tissue slide using KHC0887 (ALDH9A1 IHC Kit).



Immunohistochemical analysis of paraffinembedded human cervical cancer tissue slide using KHC0887 (ALDH9A1 IHC Kit).



Immunohistochemical analysis of paraffinembedded human liver cancer tissue slide using KHC0887 (ALDH9A1 IHC Kit).