



IHCeasy IMPDH1 Ready-To-Use IHC Kit

Catalog Number: KHC0911

General Information

Sample type: FFPE tissue Cited sample type: Reactivity: Human, Mouse, Rat Cited Reactivity: Assay type: Immunohistochemistry Primary antibody type: Rabbit Polyclonal

Secondary antibody type: Polymer-HRP-Goat anti-Rabbit

Kit Component

| Component | Size | Concentration |
|--------------------------|--------------------|---------------|
| Antigen Retrieval Buffer | 100 mL | 50× |
| Washing Buffer | 100 mL ×2 | 20× |
| Blocking Buffer | 5 mL | RTU |
| Primary Antibody | 5 mL | RTU |
| Secondary Antibody | 5 mL | RTU |
| Chromogen Component A | 0.2 mL | RTU |
| Chromogen Component B | 4 mL | RTU |
| Signal Enhancer | 5 mL | RTU |
| Counter Staining Reagent | 5 mL | RTU |
| Mounting Media | 5 mL | RTU |
| Control Slide | 1 slide (Optional) | FFPE |
| Datasheet | 1 Copy | |
| Manual | 1 Copy | |

Storage Instructions

All the reagents are stored at 2-8°C. The kit is stable for 6 months from the date of receipt.

Background

IMPDH1(Inosine-5'-monophosphate dehydrogenase 1) is also named as IMPD1, IMP dehydrogenase 1 and belongs to the IMPDH/GMPR family. It catalyzes the rate limiting step of de novo guanine synthesis and an important target for the development of drugs with both chemotherapeutic and immunosuppressive activity. It may also have a role in the development of malignancy and the growth progression of some tumors. Primary antibody in this kit may has cross reaction with IMPDH2 due to their high homology.

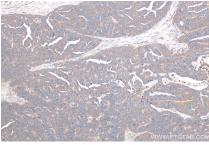
Synonyms

IMP dehydrogenase 1, IMPD, IMPD 1, IMPDH 1, IMPDH 1, IMPDH 1, IMPDH1, LCA11, RP10, sWSS2608

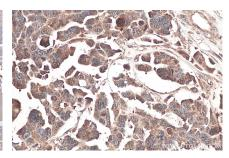
Selected Validation Data



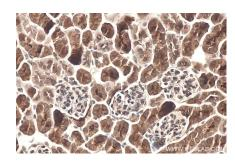
Immunohistochemical analysis of paraffinembedded human lung cancer tissue slide using KHC0911 (IMPDH1 IHC Kit).



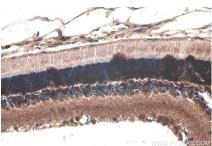
Immunohistochemical analysis of paraffinembedded human ovary tumor tissue slide using KHC0911 (IMPDH1 IHC Kit).



Immunohistochemical analysis of paraffinembedded human colon cancer tissue slide using KHC0911 (IMPDH1 IHC Kit).



Immunohistochemical analysis of paraffinembedded mouse kidney tissue slide using KHC0911 (IMPDH1 IHC Kit).



Immunohistochemical analysis of paraffinembedded rat eye tissue slide using KHC0911 (IMPDH1 IHC Kit).