



IHCeasy PRKAR2A Ready-To-Use IHC Kit

Catalog Number: KHC0924

General Information

Sample type: FFPE tissue Cited sample type: Reactivity: Human, Mouse, Rat Cited Reactivity: Assay type: Immunohistochemistry Primary antibody type: Mouse Monoclonal

Secondary antibody type: Polymer-HRP-Goat anti-Mouse

Kit Component

Component	Size	Concentration
Antigen Retrieval Buffer	100 mL	50×
Washing Buffer	100 mL ×2	20×
Blocking Buffer	5 mL	RTU
Primary Antibody	5 mL	RTU
Secondary Antibody	5 mL	RTU
Chromogen Component A	0.2 mL	RTU
Chromogen Component B	4 mL	RTU
Signal Enhancer	5 mL	RTU
Counter Staining Reagent	5 mL	RTU
Mounting Media	5 mL	RTU
Control Slide	1 slide (Optional)	FFPE
Datasheet	1 Copy	
Manual	1 Copy	

Storage Instructions

All the reagents are stored at 2-8°C. The kit is stable for 6 months from the date of receipt.

Background

The effects of cAMP in most tissues and cell types are mainly modulated via protein kinase A, a heterotetrameric protein complex consisting of two regulatory and two catalytic subunits. The regulatory subunit of cAMP-dependent protein kinase (PRKAR2A) is one of the regulatory subunits and the gene is located on chromosome region 3p21.3-p21.2. The expression of PRKAR2A is tightly regulated during spermatogenesis, a significant increase in expression of this gene was also found in the human myometrium during pregnancy.

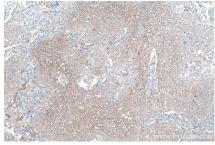
Synonyms

PKR2, PRKAR2, PRKAR2A

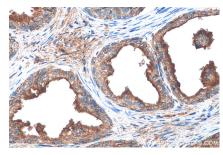
Selected Validation Data



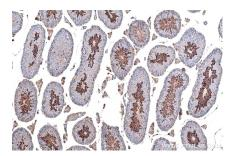
Immunohistochemical analysis of paraffinembedded human cervical cancer tissue slide using KHC0924 (PRKAR2A IHC Kit).



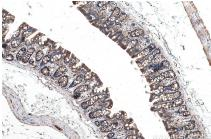
Immunohistochemical analysis of paraffinembedded human lung cancer tissue slide using KHC0924 (PRKAR2A IHC Kit).



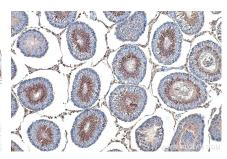
Immunohistochemical analysis of paraffinembedded human prostate cancer tissue slide using KHC0924 (PRKAR2A IHC Kit).



Immunohistochemical analysis of paraffinembedded mouse testis tissue slide using KHC0924 (PRKAR2A IHC Kit).



Immunohistochemical analysis of paraffinembedded rat colon tissue slide using KHC0924 (PRKAR2A IHC Kit).



Immunohistochemical analysis of paraffinembedded rat testis tissue slide using KHC0924 (PRKAR2A IHC Kit).