

#### For Research Use Only

# IHCeasy VBP1 Ready-To-Use IHC Kit

### Catalog Number: KHC0944

#### **General Information**

Sample type: FFPE tissue Cited sample type: Reactivity: Human, Mouse, Rat **Cited Reactivity:** 

Assay type: Immunohistochemistry Primary antibody type: Rabbit Polyclonal Secondary antibody type: Polymer-HRP-Goat anti-Rabbit

### **Kit Component**

Component	Size	Concentration
Antigen Retrieval Buffer	100 mL	50×
Washing Buffer	100 mL ×2	20×
Blocking Buffer	5 mL	RTU
Primary Antibody	5 mL	RTU
Secondary Antibody	5 mL	RTU
Chromogen Component A	0.2 mL	RTU
Chromogen Component B	4 mL	RTU
Signal Enhancer	5 mL	RTU
Counter Staining Reagent	5 mL	RTU
Mounting Media	5 mL	RTU
Control Slide	1 slide (Optional)	FFPE
Datasheet	1 Сору	
Manual	1 Сору	

#### **Storage Instructions**

All the reagents are stored at 2-8°C. The kit is stable for 6 months from the date of receipt.

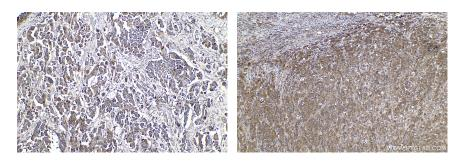
## Synonyms

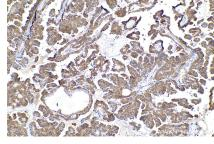
HIBBJ46, PFD3, PFDN3, Prefoldin subunit 3, VBP 1, VBP1, VHL binding protein 1

For technical support and original validation data for this product please contact: T: 1 (888) 4PTGLAB (1-888-478-4522) (toll E: proteintech@ptglab.com free in USA), or 1(312) 455-8498 (outside W: ptglab.com USA)

This product is exclusively available under Proteintech Group brand and is not available to purchase from any other manufacturer.

#### Selected Validation Data





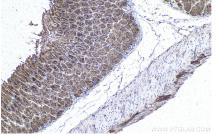
Immunohistochemical analysis of paraffinembedded human colon cancer tissue slide using KHC0944 (VBP1 IHC Kit).

Immunohistochemical analysis of paraffinembedded human lymphoma tissue slide using KHC0944 (VBP1 IHC Kit).

Immunohistochemical analysis of paraffinembedded human thyroid cancer tissue slide using KHC0944 (VBP1 IHC Kit).



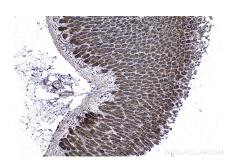
Immunohistochemical analysis of paraffinembedded mouse brain tissue slide using KHC0944 (VBP1 IHC Kit).



Immunohistochemical analysis of paraffinembedded mouse stomach tissue slide using KHC0944 (VBP1 IHC Kit).



Immunohistochemical analysis of paraffinembedded rat brain tissue slide using KHC0944 (VBP1 IHC Kit).



Immunohistochemical analysis of paraffinembedded rat stomach tissue slide using KHC0944 (VBP1 IHC Kit).