

For Research Use Only

IHCeasy PINK1 Ready-To-Use IHC Kit

Catalog Number: KHC1071

General Information

Sample type: FFPE tissue Cited sample type: Reactivity: Human, Mouse, Rat **Cited Reactivity:**

Assay typ Immunohistochemistry Primary antibody type: Rabbit Polyclonal Secondary antibody type: Polymer-HRP-Goat anti-Rabbit

Kit Component

Size	Concentration
100 mL	50×
100 mL ×2	20×
5 mL	RTU
5 mL	RTU
5 mL	RTU
0.2 mL	RTU
4 mL	RTU
5 mL	RTU
5 mL	RTU
5 mL	RTU
1 slide (Optional)	FFPE
1 Сору	
1 Сору	
	100 mL 100 mL ×2 5 mL 5 mL 5 mL 0.2 mL 4 mL 5 mL 5 mL 5 mL 5 mL 1 slide (Optional) 1 Copy

Storage Instructions

All the reagents are stored at 2-8°C. The kit is stable for 6 months from the date of receipt.

Background

PINK1 is a mitochondrial serine/threonine-protein kinase that protects cells from stress-induced mitochondrial dysfunction. The precursor of PINK1 is synthesized in the cytosol and is imported into the outer membrane of mitochondria. PINK1 is further transferred into the inner membrane. The half life of the mature form of PINK1 is very short and it was proposed that the proteasome is involved in its degradation. The gene of PINK1 maps to chromosome 1p36.12. Two alternatively spliced variants exist, the shorter isoform produced by alternative splicing. Mutations in the PINK1 gene cause autosomal recessive early-onset Parkinson's disease.

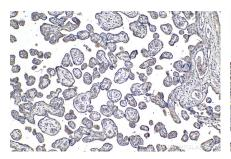
Synonyms

BRPK, PARK6, PINK1, PTEN induced putative kinase 1

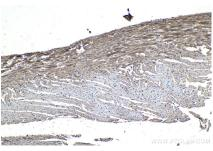
For technical support and original validation data for this product please contact: T: 1 (888) 4PTGLAB (1-888-478-4522) (toll E: proteintech@ptglab.com free in USA), or 1(312) 455-8498 (outside W: ptglab.com USA)

This product is exclusively available under Proteintech Group brand and is not available to purchase from any other manufacturer.

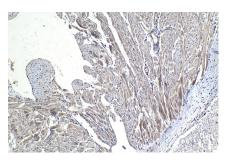
Selected Validation Data



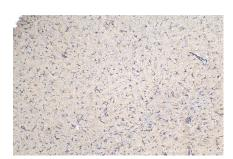
Immunohistochemical analysis of paraffinembedded human placenta tissue slide using KHC1071 (PINK1 IHC Kit).



Immunohistochemical analysis of paraffinembedded mouse heart tissue slide using KHC1071 (PINK1 IHC Kit).



Immunohistochemical analysis of paraffinembedded rat heart tissue slide using KHC1071 (PINK1 IHC Kit).



Immunohistochemical analysis of paraffinembedded rat brain tissue slide using KHC1071 (PINK1 IHC Kit).