



IHCeasy RUNX3 Ready-To-Use IHC Kit

Catalog Number: KHC1084

General Information

Sample type: FFPE tissue Cited sample type: Reactivity: Human, Mouse, Rat Cited Reactivity: Assay type: Immunohistochemistry Primary antibody type: Rabbit Polyclonal

Secondary antibody type: Polymer-HRP-Goat anti-Rabbit

Kit Component

Antigen Retrieval Buffer 100 mL	50×
Washing Buffer 100 mL × 2	20×
Blocking Buffer 5 mL	RTU
Primary Antibody 5 mL	RTU
Secondary Antibody 5 mL	RTU
Chromogen Component A 0.2 mL	RTU
Chromogen Component B 4 mL	RTU
Signal Enhancer 5 mL	RTU
Counter Staining Reagent 5 mL	RTU
Mounting Media 5 mL	RTU
Control Slide 1 slide (Optional)	FFPE
Datasheet 1 Copy	
Manual 1 Copy	

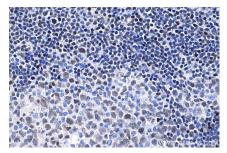
Storage Instructions

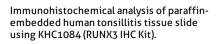
All the reagents are stored at 2-8°C. The kit is stable for 6 months from the date of receipt.

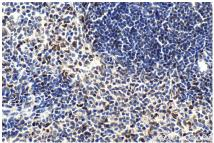
Synonyms

AML2, CBF alpha 3, CBFA3, Oncogene AML 2, PEA2 alpha C, PEBP2 alpha C, PEBP2A3, PEBP2aC, RUNX3

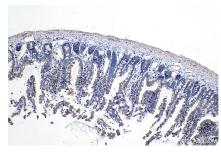
Selected Validation Data







Immunohistochemical analysis of paraffinembedded mouse spleen tissue slide using KHC1084 (RUNX3 IHC Kit).



Immunohistochemical analysis of paraffinembedded rat small intestine tissue slide using KHC1084 (RUNX3 IHC Kit).