



IHCeasy RPLPO Ready-To-Use IHC Kit

Catalog Number: KHC1145

General Information

Sample type: FFPE tissue Cited sample type: Reactivity: Human, Mouse, Rat Cited Reactivity: Assay type: Immunohistochemistry Primary antibody type: Rabbit Polyclonal

Secondary antibody type: Polymer-HRP-Goat anti-Rabbit

Kit Component

Component	Size	Concentration
Antigen Retrieval Buffer	100 mL	50×
Washing Buffer	100 mL ×2	20×
Blocking Buffer	5 mL	RTU
Primary Antibody	5 mL	RTU
Secondary Antibody	5 mL	RTU
Chromogen Component A	0.2 mL	RTU
Chromogen Component B	4 mL	RTU
Signal Enhancer	5 mL	RTU
Counter Staining Reagent	5 mL	RTU
Mounting Media	5 mL	RTU
Control Slide	1 slide (Optional)	FFPE
Datasheet	1 Copy	
Manual	1 Copy	

Storage Instructions

All the reagents are stored at 2-8°C. The kit is stable for 6 months from the date of receipt.

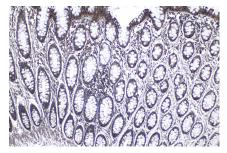
Background

RPLPO is first identified as a cytosolic protein which takes a part in the ribosomal stalk and interacts with RPLP1 and RPLP2. It also has potential roles in molecular transport from outside into the cells. It generally presents in multiple copies on the ribosome and have isoelectric points in the range of pH 3 to 5, in contrast to most ribosomal proteins, which are single copy and basic.


Synonyms

60S ribosomal protein L10E, L10E, PO, PRLPO, ribosomal protein, large, PO, RPLPO, RPPO

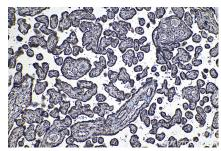
Selected Validation Data



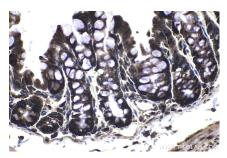
Immunohistochemical analysis of paraffinembedded human colon tissue slide using KHC1145 (RPLPO IHC Kit).



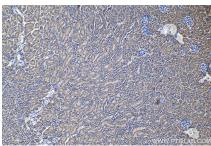
Immunohistochemical analysis of paraffinembedded human ovary tumor tissue slide using KHC1145 (RPLPO IHC Kit).



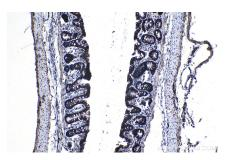
Immunohistochemical analysis of paraffinembedded human placenta tissue slide using KHC1145 (RPLPO IHC Kit).



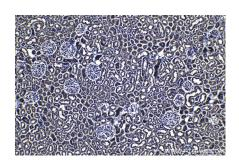
Immunohistochemical analysis of paraffinembedded mouse colon tissue slide using KHC1145 (RPLPO IHC Kit).



Immunohistochemical analysis of paraffinembedded mouse kidney tissue slide using KHC1145 (RPLPO IHC Kit).



Immunohistochemical analysis of paraffinembedded rat colon tissue slide using KHC1145 (RPLPO IHC Kit).



Immunohistochemical analysis of paraffinembedded rat kidney tissue slide using KHC1145 (RPLPO IHC Kit).