

#### For Research Use Only

# IHCeasy TIMP2 Ready-To-Use IHC Kit

#### Catalog Number: KHC1154

#### **General Information**

Sample type: FFPE tissue Cited sample type: Reactivity: Human, Mouse, Rat **Cited Reactivity:** 

Assay typ Immunohistochemistry Primary antibody type: Rabbit Polyclonal Secondary antibody type: Polymer-HRP-Goat anti-Rabbit

## **Kit Component**

Component	Size	Concentration
Antigen Retrieval Buffer	100 mL	50×
Washing Buffer	100 mL ×2	20×
Blocking Buffer	5 mL	RTU
Primary Antibody	5 mL	RTU
Secondary Antibody	5 mL	RTU
Chromogen Component A	0.2 mL	RTU
Chromogen Component B	4 mL	RTU
Signal Enhancer	5 mL	RTU
Counter Staining Reagent	5 mL	RTU
Mounting Media	5 mL	RTU
Control Slide	1 slide (Optional)	FFPE
Datasheet	1 Сору	
Manual	1 Сору	

## **Storage Instructions**

All the reagents are stored at 2-8°C. The kit is stable for 6 months from the date of receipt.

## Background

The TIMPs are natural highly specific endogenous inhibitors of MMPs. Human TIMP family consists of four 21-28 kDa proteins known as TIMP1, TIMP2, TIMP3, and TIMP4 encoded by four paralogous genes. TIMPs are vital to the maintenance of ECM homeostasis primarily through their MMP inhibitory functions. TIMP2, a member of the TIMP family, regulates the proteolytic activity of all MMPs and is involved in cell differentiation, growth, migration, angiogenesis, and apoptosis. Urinary TIMP2 has been recently recognized as an early biomarker to predict Acute kidney injury (AKI) in critically ill nations. patients.

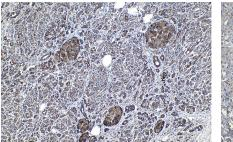
#### **Synonyms**

CSC 21K, Metalloproteinase inhibitor 2, TIMP 2, TIMP2


For technical support and original validation data for this product please contact: T: 1 (888) 4PTGLAB (1-888-478-4522) (toll E: proteintech@ptglab.com free in USA), or 1(312) 455-8498 (outside W: ptglab.com USA)

This product is exclusively available under Proteintech Group brand and is not available to purchase from any other manufacturer.

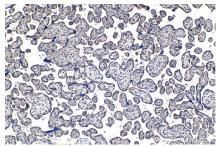
### Selected Validation Data



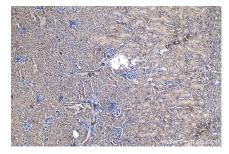
Immunohistochemical analysis of paraffinembedded human pancreas cancer tissue slide using KHC1154 (TIMP2 IHC Kit).



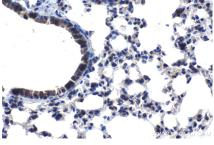
Immunohistochemical analysis of paraffinembedded human lung cancer tissue slide using KHC1154 (TIMP2 IHC Kit).



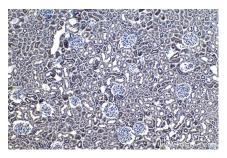
Immunohistochemical analysis of paraffinembedded human placenta tissue slide using KHC1154 (TIMP2 IHC Kit).



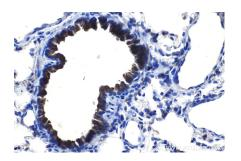
Immunohistochemical analysis of paraffinembedded mouse kidney tissue slide using KHC1154 (TIMP2 IHC Kit).



Immunohistochemical analysis of paraffinembedded mouse lung tissue slide using KHC1154 (TIMP2 IHC Kit).



Immunohistochemical analysis of paraffinembedded rat kidney tissue slide using KHC1154 (TIMP2 IHC Kit).



Immunohistochemical analysis of paraffinembedded rat lung tissue slide using KHC1154 (TIMP2 IHC Kit).