



IHCeasy DCTPP1 Ready-To-Use IHC Kit

Catalog Number: KHC1183

General Information

Sample type: FFPE tissue Cited sample type: Reactivity: Human Cited Reactivity: Assay type: Immunohistochemistry Primary antibody type: Rabbit Polyclonal

Secondary antibody type: Polymer-HRP-Goat anti-Rabbit

Kit Component

Antigen Retrieval Buffer 100 mL	50×
Washing Buffer 100 mL × 2	20×
Blocking Buffer 5 mL	RTU
Primary Antibody 5 mL	RTU
Secondary Antibody 5 mL	RTU
Chromogen Component A 0.2 mL	RTU
Chromogen Component B 4 mL	RTU
Signal Enhancer 5 mL	RTU
Counter Staining Reagent 5 mL	RTU
Mounting Media 5 mL	RTU
Control Slide 1 slide (Optional)	FFPE
Datasheet 1 Copy	
Manual 1 Copy	

Storage Instructions

All the reagents are stored at 2-8°C. The kit is stable for 6 months from the date of receipt.

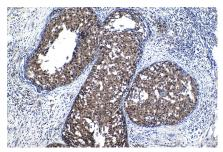
Background

DCTPP1, also named as XTP3TPA, CDAO3 and RS21C6, is a hydrolyzes deoxynucleoside triphosphates (dNTPs) to the corresponding nucleoside monophosphates. It has a central role in the balance of dCTP and the metabolism of deoxycytidine analogues, thus contributing to the preservation of genome integrity.


Synonyms

CDA03, dCTP pyrophosphatase 1, dCTPase 1, DCTPP1, Deoxycytidine triphosphatase 1, RS21C6, XTP3TPA

Selected Validation Data



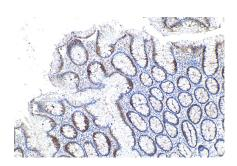
Immunohistochemical analysis of paraffinembedded human breast cancer tissue slide using KHC1183 (DCTPP1 IHC Kit).



Immunohistochemical analysis of paraffinembedded human stomach cancer tissue slide using KHC1183 (DCTPP1 IHC Kit).



Immunohistochemical analysis of paraffinembedded human ovary tumor tissue slide using KHC1183 (DCTPP1 IHC Kit).



Immunohistochemical analysis of paraffinembedded human colon tissue slide using KHC1183 (DCTPP1 IHC Kit).