



IHCeasy IGJ Ready-To-Use IHC Kit

Catalog Number: KHC1194

General Information

Sample type: FFPE tissue Cited sample type: Reactivity: Human Cited Reactivity: Assay type: Immunohistochemistry Primary antibody type: Rabbit Polyclonal

Secondary antibody type: Polymer-HRP-Goat anti-Rabbit

Kit Component

Antigen Retrieval Buffer 100 mL	50×
Washing Buffer 100 mL × 2	20×
Blocking Buffer 5 mL	RTU
Primary Antibody 5 mL	RTU
Secondary Antibody 5 mL	RTU
Chromogen Component A 0.2 mL	RTU
Chromogen Component B 4 mL	RTU
Signal Enhancer 5 mL	RTU
Counter Staining Reagent 5 mL	RTU
Mounting Media 5 mL	RTU
Control Slide 1 slide (Optional)	FFPE
Datasheet 1 Copy	
Manual 1 Copy	

Storage Instructions

All the reagents are stored at 2-8°C. The kit is stable for 6 months from the date of receipt.

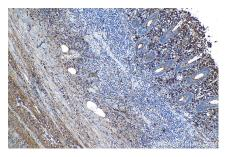
Background

IGJ, the immunoglobulin J chain, serves to link two monomer units of either IgM or IgA.

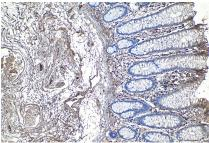
Synonyms

IGCJ, IGJ, Immunoglobulin J chain, JCH

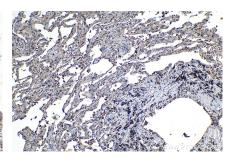
Selected Validation Data



Immunohistochemical analysis of paraffinembedded human appendicitis tissue slide using KHC1194 (IGJ IHC Kit).



Immunohistochemical analysis of paraffinembedded human colon tissue slide using KHC1194 (IGJ IHC Kit).



Immunohistochemical analysis of paraffinembedded human lung tissue slide using KHC1194 (IGJ IHC Kit).