



## IHCeasy Bif-1 Ready-To-Use IHC Kit

Catalog Number: KHC1196

**General Information** 

Sample type: FFPE tissue Cited sample type: Reactivity: Human, Mouse, Rat Cited Reactivity: Assay type: Immunohistochemistry Primary antibody type: Rabbit Polyclonal

Secondary antibody type: Polymer-HRP-Goat anti-Rabbit

## Kit Component

Antigen Retrieval Buffer 100 mL	50×
Washing Buffer 100 mL × 2	20×
Blocking Buffer 5 mL	RTU
Primary Antibody 5 mL	RTU
Secondary Antibody 5 mL	RTU
Chromogen Component A 0.2 mL	RTU
Chromogen Component B 4 mL	RTU
Signal Enhancer 5 mL	RTU
Counter Staining Reagent 5 mL	RTU
Mounting Media 5 mL	RTU
Control Slide 1 slide (Optional)	FFPE
Datasheet 1 Copy	
Manual 1 Copy	

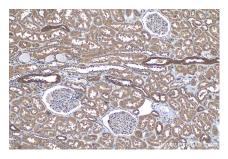
**Storage Instructions** 

All the reagents are stored at 2-8°C. The kit is stable for 6 months from the date of receipt.

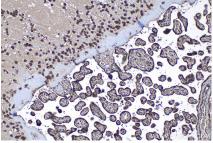
Synonyms

Bax interacting factor 1, Bif 1, Bif 1, Bif-1, Endophilin B1, KIAA0491, SH3GLB1

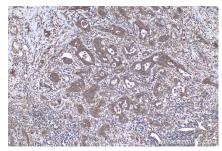
## **Selected Validation Data**



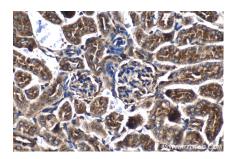
Immunohistochemical analysis of paraffinembedded human kidney tissue slide using KHC1196 (Bif-1 IHC Kit).



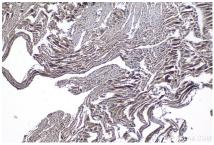
Immunohistochemical analysis of paraffinembedded human placenta tissue slide using KHC1196 (Bif-1 IHC Kit).



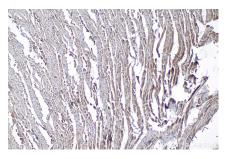
Immunohistochemical analysis of paraffinembedded human lung cancer tissue slide using KHC1196 (Bif-1 IHC Kit).



Immunohistochemical analysis of paraffinembedded mouse kidney tissue slide using KHC1196 (Bif-1 IHC Kit).



Immunohistochemical analysis of paraffinembedded mouse heart tissue slide using KHC1196 (Bif-1 IHC Kit).



Immunohistochemical analysis of paraffinembedded rat heart tissue slide using KHC1196 (Bif-1 IHC Kit).