



## IHCeasy TMEM97 Ready-To-Use IHC Kit

Catalog Number: KHC1203

**General Information** 

Sample type: FFPE tissue Cited sample type: Reactivity: Human Cited Reactivity: Assay type: Immunohistochemistry Primary antibody type: Rabbit Polyclonal

Secondary antibody type: Polymer-HRP-Goat anti-Rabbit

## Kit Component

Antigen Retrieval Buffer 100 mL	50×
Washing Buffer 100 mL × 2	20×
Blocking Buffer 5 mL	RTU
Primary Antibody 5 mL	RTU
Secondary Antibody 5 mL	RTU
Chromogen Component A 0.2 mL	RTU
Chromogen Component B 4 mL	RTU
Signal Enhancer 5 mL	RTU
Counter Staining Reagent 5 mL	RTU
Mounting Media 5 mL	RTU
Control Slide 1 slide (Optional)	FFPE
Datasheet 1 Copy	
Manual 1 Copy	

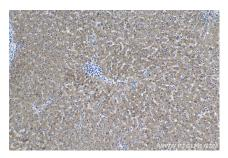
**Storage Instructions** 

All the reagents are stored at 2-8°C. The kit is stable for 6 months from the date of receipt.

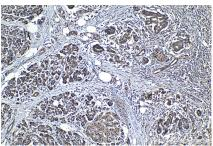
Synonyms

MAC30, Protein MAC30, TMEM97, transmembrane protein 97

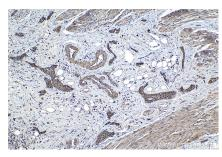
## Selected Validation Data



Immunohistochemical analysis of paraffinembedded human liver tissue slide using KHC1203 (TMEM97 IHC Kit).



Immunohistochemical analysis of paraffinembedded human pancreas cancer tissue slide using KHC1203 (TMEM97 IHC Kit).



Immunohistochemical analysis of paraffinembedded human urothelial carcinoma tissue slide using KHC1203 (TMEM97 IHC Kit).