

For Research Use Only

IHCeasy CYP2D6 Ready-To-Use IHC Kit

Catalog Number: KHC1208

General Information

Sample type: FFPE tissue Cited sample type: Reactivity: Human, Mouse, Rat **Cited Reactivity:**

Assay type: Immunohistochemistry Primary antibody type: Rabbit Polyclonal Secondary antibody type: Polymer-HRP-Goat anti-Rabbit

Kit Component

Component	Size	Concentration
Antigen Retrieval Buffer	100 mL	50×
Washing Buffer	100 mL ×2	20×
Blocking Buffer	5 mL	RTU
Primary Antibody	5 mL	RTU
Secondary Antibody	5 mL	RTU
Chromogen Component A	0.2 mL	RTU
Chromogen Component B	4 mL	RTU
Signal Enhancer	5 mL	RTU
Counter Staining Reagent	5 mL	RTU
Mounting Media	5 mL	RTU
Control Slide	1 slide (Optional)	FFPE
Datasheet	1 Сору	
Manual	1 Сору	

Storage Instructions

All the reagents are stored at 2-8°C. The kit is stable for 6 months from the date of receipt.

Background

CYP2D6(Cytochrome P450 2D6) is also named as CYP2DL1 and belongs to the cytochrome P450 family. It is a monooxygenase that involved in the metabolism of drugs such as antiarrhythmics, adrenoceptor antagonists, and tricyclic antidepressants. CYP2D6 is responsible for the metabolism of many drugs and environmental chemicals that it oxidizes.

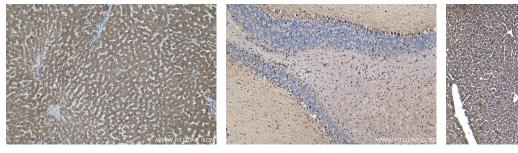
Synonyms

CPD6, CYP2D, CYP2D@, CYP2D6, CYP2D6/7, CYP2DL1, Cytochrome P450 2D6, P450 DB1, P450C2D, P450DB1

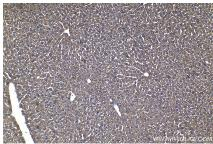
For technical support and original validation data for this product please contact: T: 1 (888) 4PTGLAB (1-888-478-4522) (toll E: proteintech@ptglab.com free in USA), or 1(312) 455-8498 (outside W: ptglab.com USA)

This product is exclusively available under Proteintech Group brand and is not available to purchase from any other manufacturer.


Selected Validation Data



Immunohistochemical analysis of paraffinembedded human liver tissue slide using KHC1208 (CYP2D6 IHC Kit). Immunohistochemical analysis of paraffinembedded mouse cerebellum tissue slide using KHC1208 (CYP2D6 IHC Kit).



Immunohistochemical analysis of paraffinembedded mouse liver tissue slide using KHC1208 (CYP2D6 IHC Kit).



Immunohistochemical analysis of paraffinembedded rat cerebellum tissue slide using KHC1208 (CYP2D6 IHC Kit).