

For Research Use Only

IHCeasy ZC3H15 Ready-To-Use IHC Kit

Catalog Number: KHC1232

General Information

Sample type: FFPE tissue Cited sample type: Reactivity: Human, Mouse, Rat **Cited Reactivity:**

Assay type: Immunohistochemistry Primary antibody type: Rabbit Polyclonal Secondary antibody type: Polymer-HRP-Goat anti-Rabbit

Kit Component

| Component | Size | Concentration |
|--------------------------|--------------------|---------------|
| Antigen Retrieval Buffer | 100 mL | 50× |
| Washing Buffer | 100 mL ×2 | 20× |
| Blocking Buffer | 5 mL | RTU |
| Primary Antibody | 5 mL | RTU |
| Secondary Antibody | 5 mL | RTU |
| Chromogen Component A | 0.2 mL | RTU |
| Chromogen Component B | 4 mL | RTU |
| Signal Enhancer | 5 mL | RTU |
| Counter Staining Reagent | 5 mL | RTU |
| Mounting Media | 5 mL | RTU |
| Control Slide | 1 slide (Optional) | FFPE |
| Datasheet | 1 Сору | |
| Manual | 1 Сору | |

Storage Instructions

All the reagents are stored at 2-8°C. The kit is stable for 6 months from the date of receipt.

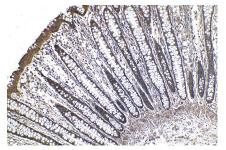
Synonyms

DFRP1, HT010, LEREPO4, MSTP012, PP730, ZC3H15


For technical support and original validation data for this product please contact: T: 1 (888) 4PTGLAB (1-888-478-4522) (toll E: proteintech@ptglab.com free in USA), or 1(312) 455-8498 (outside W: ptglab.com USA)

This product is exclusively available under Proteintech Group brand and is not available to purchase from any other manufacturer.

Selected Validation Data

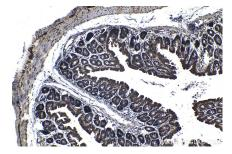


Immunohistochemical analysis of paraffinembedded human colon tissue slide using KHC1232 (ZC3H15 IHC Kit).



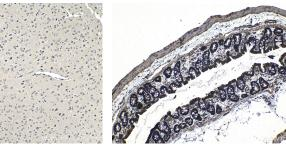


Immunohistochemical analysis of paraffinembedded mouse brain tissue slide using KHC1232 (ZC3H15 IHC Kit).



Immunohistochemical analysis of paraffinembedded mouse colon tissue slide using KHC1232 (ZC3H15 IHC Kit).

Immunohistochemical analysis of paraffinembedded human cervical cancer tissue slide using KHC1232 (ZC3H15 IHC Kit).



Immunohistochemical analysis of paraffinembedded rat brain tissue slide using KHC1232 (ZC3H15 IHC Kit).

Immunohistochemical analysis of paraffinembedded rat colon tissue slide using KHC1232 (ZC3H15 IHC Kit).