



IHCeasy LONP2 Ready-To-Use IHC Kit

Catalog Number: KHC1247

General Information

Sample type: FFPE tissue Cited sample type: Reactivity: Human, Mouse Cited Reactivity: Assay type: Immunohistochemistry Primary antibody type: Rabbit Polyclonal

Secondary antibody type: Polymer-HRP-Goat anti-Rabbit

Kit Component

Component	Size	Concentration
Antigen Retrieval Buffer	100 mL	50×
Washing Buffer	100 mL ×2	20×
Blocking Buffer	5 mL	RTU
Primary Antibody	5 mL	RTU
Secondary Antibody	5 mL	RTU
Chromogen Component A	0.2 mL	RTU
Chromogen Component B	4 mL	RTU
Signal Enhancer	5 mL	RTU
Counter Staining Reagent	5 mL	RTU
Mounting Media	5 mL	RTU
Control Slide	1 slide (Optional)	FFPE
Datasheet	1 Copy	
Manual	1 Copy	

Storage Instructions

All the reagents are stored at 2-8°C. The kit is stable for 6 months from the date of receipt.

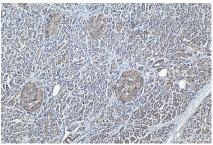
Synonyms

lon peptidase 2, peroxisomal, Lon protease 2, Lon protease like protein 2, LONP, LONP2, LONPL, Peroxisomal Lon protease

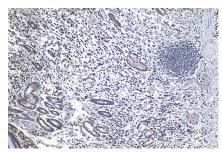
Selected Validation Data



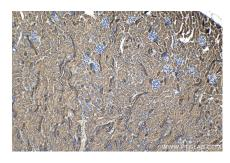
Immunohistochemical analysis of paraffinembedded human cervical cancer tissue slide using KHC1247 (LONP2 IHC Kit).



Immunohistochemical analysis of paraffinembedded human pancreas cancer tissue slide using KHC1247 (LONP2 IHC Kit).



Immunohistochemical analysis of paraffinembedded human stomach cancer tissue slide using KHC1247 (LONP2 IHC Kit).



Immunohistochemical analysis of paraffinembedded mouse kidney tissue slide using KHC1247 (LONP2 IHC Kit).



Immunohistochemical analysis of paraffinembedded mouse liver tissue slide using KHC1247 (LONP2 IHC Kit).