



## IHCeasy C5AR1 Ready-To-Use IHC Kit

Catalog Number: KHC1293

**General Information** 

Sample type: FFPE tissue Cited sample type: Reactivity: Human, Mouse, Rat Cited Reactivity: Assay type: Immunohistochemistry Primary antibody type: Rabbit Polyclonal

Secondary antibody type: Polymer-HRP-Goat anti-Rabbit

## Kit Component

Antigen Retrieval Buffer 100 mL	50×
Washing Buffer 100 mL × 2	20×
Blocking Buffer 5 mL	RTU
Primary Antibody 5 mL	RTU
Secondary Antibody 5 mL	RTU
Chromogen Component A 0.2 mL	RTU
Chromogen Component B 4 mL	RTU
Signal Enhancer 5 mL	RTU
Counter Staining Reagent 5 mL	RTU
Mounting Media 5 mL	RTU
Control Slide 1 slide (Optional)	FFPE
Datasheet 1 Copy	
Manual 1 Copy	

**Storage Instructions** 

All the reagents are stored at 2-8°C. The kit is stable for 6 months from the date of receipt.

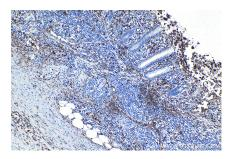
Background

C5aR, also named as CD88, is a G protein-coupled receptor for the anaphylatoxin C5a, a cleavage product of the complement cascade. The C5a ligand is a proinflammatory component of host defense. C5aR is activated upon binding of the C5a molecule. Receptor activation stimulates chemotaxis, granule enzyme release, intracellular calcium release and superoxide anion production. C5aR has an N-linked glycosylation site in the N-terminal extracellular domain.

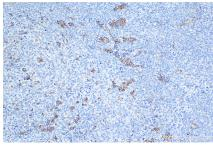
Synonyms

C5A, C5a R, C5aR, C5AR1, C5R1, CD88

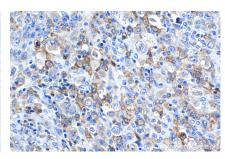
## Selected Validation Data



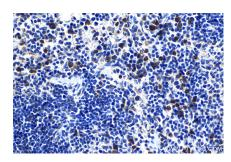
Immunohistochemical analysis of paraffinembedded human appendicitis tissue slide using KHC1293 (C5AR1 IHC Kit).



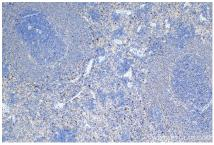
Immunohistochemical analysis of paraffinembedded human ovary tumor tissue slide using KHC1293 (C5AR1 IHC Kit).



Immunohistochemical analysis of paraffinembedded human lymphomatissue slide using KHC1293 (C5AR1 IHC Kit).



Immunohistochemical analysis of paraffinembedded mouse spleen tissue slide using KHC1293 (C5AR1 IHC Kit).



Immunohistochemical analysis of paraffinembedded rat spleen tissue slide using KHC1293 (C5AR1 IHC Kit).