



IHCeasy SMU1 Ready-To-Use IHC Kit

Catalog Number: KHC1313

General Information

Sample type: FFPE tissue Cited sample type: Reactivity: Human, Mouse, Rat Cited Reactivity: Assay type: Immunohistochemistry Primary antibody type: Rabbit Polyclonal

Secondary antibody type: Polymer-HRP-Goat anti-Rabbit

Kit Component

| Component | Size | Concentration |
|--------------------------|--------------------|---------------|
| Antigen Retrieval Buffer | 100 mL | 50× |
| Washing Buffer | 100 mL ×2 | 20× |
| Blocking Buffer | 5 mL | RTU |
| Primary Antibody | 5 mL | RTU |
| Secondary Antibody | 5 mL | RTU |
| Chromogen Component A | 0.2 mL | RTU |
| Chromogen Component B | 4 mL | RTU |
| Signal Enhancer | 5 mL | RTU |
| Counter Staining Reagent | 5 mL | RTU |
| Mounting Media | 5 mL | RTU |
| Control Slide | 1 slide (Optional) | FFPE |
| Datasheet | 1 Copy | |
| Manual | 1 Copy | |

Storage Instructions

All the reagents are stored at 2-8°C. The kit is stable for 6 months from the date of receipt.

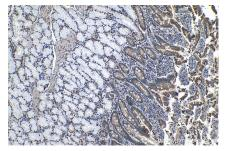
Background

Sum1, belongs to the WD repeat SMU1 family. Human SMU1 is a component of the spliceosome fSAP57. It is possible that the mutation in Smu1 affects spliceosome function, resulting in generation of improper splice variants, which could explain the phenotypes of tsTM18 cells. Some results suggest that Smu1 participates in at least two steps of splicing: splice-site choice and control of accuracy.

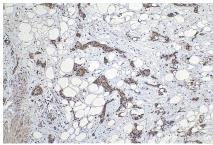
Synonyms

BWD, fSAP57, RP11 54K16.3, SMU 1, SMU1

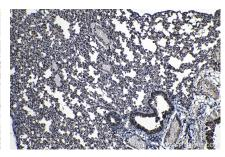
Selected Validation Data



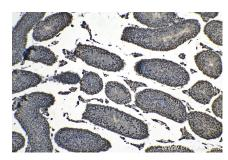
Immunohistochemical analysis of paraffinembedded human stomach cancer tissue slide using KHC1313 (SMU1 IHC Kit).



Immunohistochemical analysis of paraffinembedded human urothelial carcinoma tissue slide using KHC1313 (SMU1 IHC Kit).



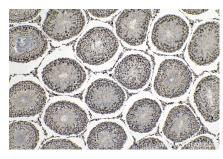
Immunohistochemical analysis of paraffinembedded mouse lung tissue slide using KHC1313 (SMU1 IHC Kit).



Immunohistochemical analysis of paraffinembedded mouse testis tissue slide using KHC1313 (SMU1 IHC Kit).



Immunohistochemical analysis of paraffinembedded rat lung tissue slide using KHC1313 (SMU1 IHC Kit).



Immunohistochemical analysis of paraffinembedded rat testis tissue slide using KHC1313 (SMU1 IHC Kit).