



## IHCeasy ISG20 Ready-To-Use IHC Kit

Catalog Number: KHC1342

General Information

Sample type: FFPE tissue Cited sample type: Reactivity: Human, Mouse, Rat Cited Reactivity: Assay type: Immunohistochemistry Primary antibody type: Rabbit Polyclonal

Secondary antibody type: Polymer-HRP-Goat anti-Rabbit

## **Kit Component**

Antigen Retrieval Buffer 100 mL	50×
Washing Buffer 100 mL × 2	20×
Blocking Buffer 5 mL	RTU
Primary Antibody 5 mL	RTU
Secondary Antibody 5 mL	RTU
Chromogen Component A 0.2 mL	RTU
Chromogen Component B 4 mL	RTU
Signal Enhancer 5 mL	RTU
Counter Staining Reagent 5 mL	RTU
Mounting Media 5 mL	RTU
Control Slide 1 slide (Optional)	FFPE
Datasheet 1 Copy	
Manual 1 Copy	

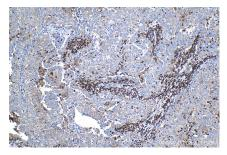
**Storage Instructions** 

All the reagents are stored at 2-8°C. The kit is stable for 6 months from the date of receipt.

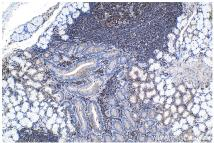
Synonyms

HEM45, ISG20

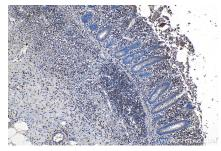
## **Selected Validation Data**



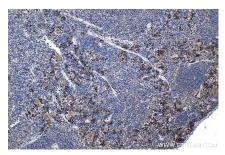
Immunohistochemical analysis of paraffinembedded human ovary tumor tissue slide using KHC1342 (ISG20 IHC Kit).



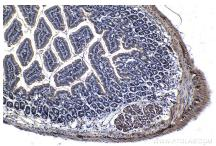
Immunohistochemical analysis of paraffinembedded human stomach cancer tissue slide using KHC1342 (ISG20 IHC Kit).



Immunohistochemical analysis of paraffinembedded human appendicitis tissue slide using KHC1342 (ISG20 IHC Kit).



Immunohistochemical analysis of paraffinembedded mouse spleen tissue slide using KHC1342 (ISG20 IHC Kit).



Immunohistochemical analysis of paraffinembedded mouse small intestine tissue slide using KHC1342 (ISG20 IHC Kit).



Immunohistochemical analysis of paraffinembedded rat spleen tissue slide using KHC1342 (ISG20 IHC Kit).



Immunohistochemical analysis of paraffinembedded rat small intestine tissue slide using KHC1342 (ISG20 IHC Kit).