



IHCeasy MRPL42 Ready-To-Use IHC Kit

Catalog Number: KHC1408

General Information

Sample type: FFPE tissue Cited sample type: Reactivity: Human, Mouse, Rat Cited Reactivity: Assay type: Immunohistochemistry Primary antibody type: Rabbit Polyclonal

Secondary antibody type: Polymer-HRP-Goat anti-Rabbit

Kit Component

| Antigen Retrieval Buffer 100 mL | 50× |
|----------------------------------|------|
| | |
| Washing Buffer 100 mL × 2 | 20× |
| Blocking Buffer 5 mL | RTU |
| Primary Antibody 5 mL | RTU |
| Secondary Antibody 5 mL | RTU |
| Chromogen Component A 0.2 mL | RTU |
| Chromogen Component B 4 mL | RTU |
| Signal Enhancer 5 mL | RTU |
| Counter Staining Reagent 5 mL | RTU |
| Mounting Media 5 mL | RTU |
| Control Slide 1 slide (Optional) | FFPE |
| Datasheet 1 Copy | |
| Manual 1 Copy | |

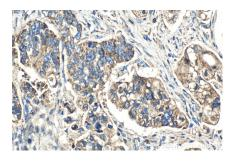
Storage Instructions

All the reagents are stored at 2-8°C. The kit is stable for 6 months from the date of receipt.

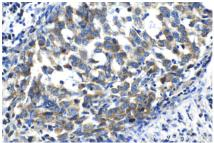
Synonyms

HSPC204, L31mt, L42mt, MRP L31, MRP L42, MRP S32, MRPL31, MRPL42, MRPS32, PTD007, RPML31, S32mt

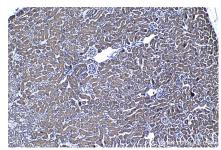
Selected Validation Data



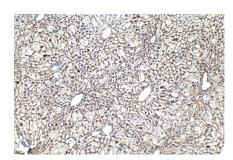
Immunohistochemical analysis of paraffinembedded human stomach cancer tissue slide using KHC1408 (MRPL42 IHC Kit).



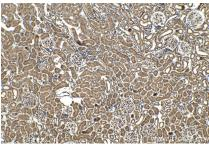
Immunohistochemical analysis of paraffinembedded human breast cancer tissue slide using KHC1408 (MRPL42 IHC Kit).



Immunohistochemical analysis of paraffinembedded mouse kidney tissue slide using KHC1408 (MRPL42 IHC Kit).



Immunohistochemical analysis of paraffinembedded mouse liver tissue slide using KHC1408 (MRPL42 IHC Kit).



Immunohistochemical analysis of paraffinembedded rat kidney tissue slide using KHC1408 (MRPL42 IHC Kit).



Immunohistochemical analysis of paraffinembedded rat liver tissue slide using KHC1408 (MRPL42 IHC Kit).