

For Research Use Only

IHCeasy PSMD11 Ready-To-Use IHC Kit

Catalog Number: KHC1419

General Information

Sample type: FFPE tissue Cited sample type: Reactivity: Human, Mouse, Rat **Cited Reactivity:**

Assay typ Immunohistochemistry Primary antibody type: Rabbit Polyclonal Secondary antibody type: Polymer-HRP-Goat anti-Rabbit

Kit Component

Component	Size	Concentration
Antigen Retrieval Buffer	100 mL	50×
Washing Buffer	100 mL ×2	20×
Blocking Buffer	5 mL	RTU
Primary Antibody	5 mL	RTU
Secondary Antibody	5 mL	RTU
Chromogen Component A	0.2 mL	RTU
Chromogen Component B	4 mL	RTU
Signal Enhancer	5 mL	RTU
Counter Staining Reagent	5 mL	RTU
Mounting Media	5 mL	RTU
Control Slide	1 slide (Optional)	FFPE
Datasheet	1 Сору	
Manual	1 Сору	

Storage Instructions

All the reagents are stored at 2-8°C. The kit is stable for 6 months from the date of receipt.

Background

The 26 S proteasome is a 2.5-MDa molecular machine that degrades ubiquitinated proteins in eukaryotic cells. It consists of a proteolytic core particle and two 19 S regulatory particles (RPs) composed of 6 ATPase (RPT) and 13 non-ATPase (RPN) subunits. PSMD11 gene encodes 19S proteasome subunit RPN6. Increased levels of PSMD11 and a corresponding increased assembly of the 265/30S proteasome is correlated with high proteasome activity. In vitro ectopic expression of PSMD11 is sufficient to increase proteasome assembly and activity. Latest research has implicated PSMD11 in regulation of human embryonic stem cells function.

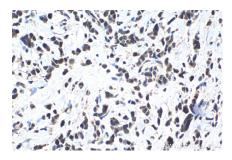
Synonyms

p44.5, PSMD11, Rpn6, S9

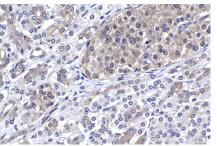
For technical support and original validation data for this product please contact: T: 1 (888) 4PTGLAB (1-888-478-4522) (toll E: proteintech@ptglab.com free in USA), or 1(312) 455-8498 (outside W: ptglab.com USA)

This product is exclusively available under Proteintech Group brand and is not available to purchase from any other manufacturer.

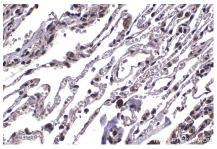
Selected Validation Data



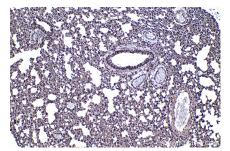
Immunohistochemical analysis of paraffinembedded human stomach cancer tissue slide using KHC1419 (PSMD11 IHC Kit).



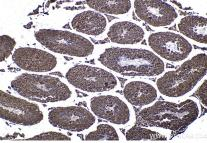
Immunohistochemical analysis of paraffinembedded human pancreas cancer tissue slide using KHC1419 (PSMD11 IHC Kit).



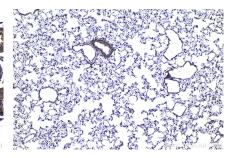
Immunohistochemical analysis of paraffinembedded human lung tissue slide using KHC1419 (PSMD11 IHC Kit).



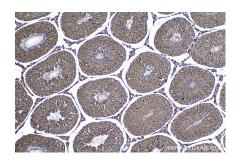
Immunohistochemical analysis of paraffinembedded mouse lung tissue slide using KHC1419 (PSMD11 IHC Kit).



Immunohistochemical analysis of paraffinembedded mouse testis tissue slide using KHC1419 (PSMD11 IHC Kit).



Immunohistochemical analysis of paraffinembedded rat lung tissue slide using KHC1419 (PSMD11 IHC Kit).



Immunohistochemical analysis of paraffinembedded rat testis tissue slide using KHC1419 (PSMD11 IHC Kit).