



IHCeasy PDPK1 Ready-To-Use IHC Kit

Catalog Number: KHC1448

General Information

Sample type: FFPE tissue Cited sample type: Reactivity: Human, Mouse, Rat Cited Reactivity: Assay type: Immunohistochemistry Primary antibody type: Rabbit Polyclonal

Secondary antibody type: Polymer-HRP-Goat anti-Rabbit

Kit Component

Antigen Retrieval Buffer 100 mL	50×
Washing Buffer 100 mL × 2	20×
Blocking Buffer 5 mL	RTU
Primary Antibody 5 mL	RTU
Secondary Antibody 5 mL	RTU
Chromogen Component A 0.2 mL	RTU
Chromogen Component B 4 mL	RTU
Signal Enhancer 5 mL	RTU
Counter Staining Reagent 5 mL	RTU
Mounting Media 5 mL	RTU
Control Slide 1 slide (Optional)	FFPE
Datasheet 1 Copy	
Manual 1 Copy	

Storage Instructions

All the reagents are stored at 2-8°C. The kit is stable for 6 months from the date of receipt.

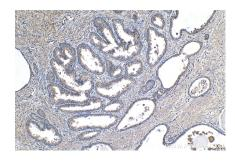
Background

3-Phosphoinositide dependent protein kinase-1 (PDK1 or PDPK1) is a serine-threonine kinase belonging to AGC kinase family. PDK1 plays a critical role in establishing ACD (Asymmetric cell division) in the epithelium. The kinase activity of PDK1 depends on phosphatidyl inositol 3-kinase (PI3K), a key intermediate in signaling pathways including those from growth factor receptors and adhesion molecules. Substrates of PDK1, including AKT and the protein kinase C (PKC) isozymes, regulate a number of essential cell functions.

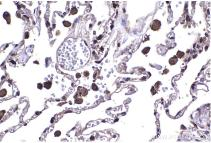
Synonyms

hPDK1, PDK1, PDPK1, PRO0461

Selected Validation Data



Immunohistochemical analysis of paraffinembedded human prostate cancer tissue slide using KHC1448 (PDPK1 IHC Kit).



Immunohistochemical analysis of paraffinembedded human lung tissue slide using KHC1448 (PDPK1 IHC Kit).



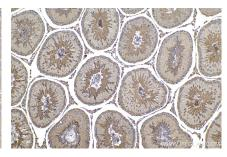
Immunohistochemical analysis of paraffinembedded mouse cerebellum tissue slide using KHC1448 (PDPK1 IHC Kit).



Immunohistochemical analysis of paraffinembedded mouse testis tissue slide using KHC1448 (PDPK1 IHC Kit).



Immunohistochemical analysis of paraffinembedded rat cerebellum tissue slide using KHC1448 (PDPK1 IHC Kit).



Immunohistochemical analysis of paraffinembedded rat testis tissue slide using KHC1448 (PDPK1 IHC Kit).