

For Research Use Only

IHCeasy FOX2/RBM9 Ready-To-Use IHC Kit

Catalog Number: KHC1451

General Information

Sample type: FFPE tissue Cited sample type: Reactivity: Human, Mouse, Rat **Cited Reactivity:**

Assay typ Immunohistochemistry Primary antibody type: Mouse Monoclonal Secondary antibody type: Polymer-HRP-Goat anti-Mouse

Kit Component

Component	Size	Concentration
Antigen Retrieval Buffer	100 mL	50×
Washing Buffer	100 mL ×2	20×
Blocking Buffer	5 mL	RTU
Primary Antibody	5 mL	RTU
Secondary Antibody	5 mL	RTU
Chromogen Component A	0.2 mL	RTU
Chromogen Component B	4 mL	RTU
Signal Enhancer	5 mL	RTU
Counter Staining Reagent	5 mL	RTU
Mounting Media	5 mL	RTU
Control Slide	1 slide (Optional)	FFPE
Datasheet	1 Сору	
Manual	1 Сору	

Storage Instructions

All the reagents are stored at 2-8°C. The kit is stable for 6 months from the date of receipt.

Background

RBM9, also named as RBFOX2 and FOX2, is a RNA-binding protein that regulates alternative splicing events by binding to 5'-UGCAUGU-3' elements. There are several isoforms of RBM9 produced by variable use of multiple alternatively spliced internal exons and alternative splice sites. RBM9 may play an important role in tissue specific alternative splicing regulation.

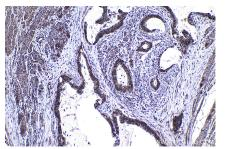
Synonyms

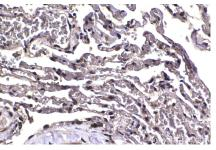
dJ106I20.3, Fox 1 homolog B, Fox 2, FOX2, FOX2/RBM9, fxh, HNRBP2, HRNBP2, RBFOX2, RBM9, RNA binding motif protein 9, RNA binding protein 9, RTA

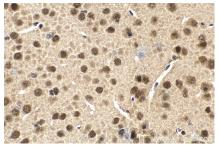
For technical support and original validation data for this product please contact: T: 1 (888) 4PTGLAB (1-888-478-4522) (toll E: proteintech@ptglab.com free in USA), or 1(312) 455-8498 (outside W: ptglab.com USA)

This product is exclusively available under Proteintech Group brand and is not available to purchase from any other manufacturer.

Selected Validation Data



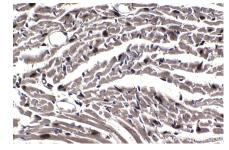




Immunohistochemical analysis of paraffinembedded human urothelial carcinoma tissue slide using KHC1451 (FOX2/RBM9 IHC Kit).

Immunohistochemical analysis of paraffinembedded human lung tissue slide using KHC1451 (FOX2/RBM9 IHC Kit).

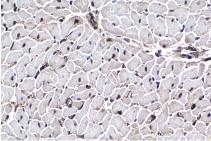
Immunohistochemical analysis of paraffinembedded mouse brain tissue slide using KHC1451 (FOX2/RBM9 IHC Kit).



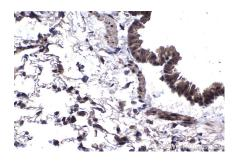
Immunohistochemical analysis of paraffinembedded mouse heart tissue slide using KHC1451 (FOX2/RBM9 IHC Kit).



Immunohistochemical analysis of paraffinembedded rat brain tissue slide using KHC1451 (FOX2/RBM9 IHC Kit).



Immunohistochemical analysis of paraffinembedded rat heart tissue slide using KHC1451 (FOX2/RBM9 IHC Kit).



Immunohistochemical analysis of paraffinembedded rat lung tissue slide using KHC1451 (FOX2/RBM9 IHC Kit).