

#### For Research Use Only

# IHCeasy LPXN Ready-To-Use IHC Kit

## Catalog Number: KHC1468

#### **General Information**

Sample type: FFPE tissue Cited sample type: Reactivity: Human, Mouse, Rat **Cited Reactivity:** 

Assay typ Immunohistochemistry Primary antibody type: Rabbit Polyclonal Secondary antibody type: Polymer-HRP-Goat anti-Rabbit

# **Kit Component**

Component	Size	Concentration
Antigen Retrieval Buffer	100 mL	50×
Washing Buffer	100 mL ×2	20×
Blocking Buffer	5 mL	RTU
Primary Antibody	5 mL	RTU
Secondary Antibody	5 mL	RTU
Chromogen Component A	0.2 mL	RTU
Chromogen Component B	4 mL	RTU
Signal Enhancer	5 mL	RTU
Counter Staining Reagent	5 mL	RTU
Mounting Media	5 mL	RTU
Control Slide	1 slide (Optional)	FFPE
Datasheet	1 Сору	
Manual	1 Сору	

# **Storage Instructions**

All the reagents are stored at 2-8°C. The kit is stable for 6 months from the date of receipt.

# Background

LPXN, also known as Leupaxin, LDPL, belongs to the paxillin family. LPXN Contributes to the regulation of cell adhesion, spreading, and cell migration and acts as a negative regulator in integrin-mediated cell adhesion events. LPXN has four leucine-rich LD-motifs in the N-terminus and four LIM domains in the C-terminus. It may function in cell type-specific signaling by associating with PYK2, a member of the focal adhesion kinase family. Studies in breast cancer implicate LPXN is involved in the regulation of ER action as a co-factor. LPXN is expressed in prostate cancer cells and its expression intensity is directly linked to PCa progression.

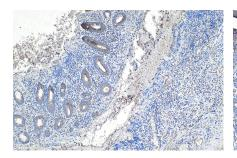
## **Synonyms**

LDLP, LDPL, leupaxin, LPXN

For technical support and original validation data for this product please contact: T: 1 (888) 4PTGLAB (1-888-478-4522) (toll E: proteintech@ptglab.com free in USA), or 1(312) 455-8498 (outside W: ptglab.com USA)

This product is exclusively available under Proteintech Group brand and is not available to purchase from any other manufacturer.

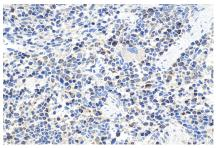
# Selected Validation Data



Immunohistochemical analysis of paraffinembedded human appendicitis tissue slide using KHC1468 (LPXN IHC Kit).



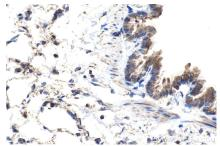
Immunohistochemical analysis of paraffinembedded human urothelial carcinoma tissue slide using KHC1468 (LPXN IHC Kit).



Immunohistochemical analysis of paraffinembedded mouse spleen tissue slide using KHC1468 (LPXN IHC Kit).



Immunohistochemical analysis of paraffinembedded rat spleen tissue slide using KHC1468 (LPXN IHC Kit).



Immunohistochemical analysis of paraffinembedded rat lung tissue slide using KHC1468 (LPXN IHC Kit).