



IHCeasy ZMPSTE24 Ready-To-Use IHC Kit

Catalog Number: KHC1478

General Information

Sample type: FFPE tissue Cited sample type: Reactivity: Human, Mouse, Rat Cited Reactivity: Assay type: Immunohistochemistry Primary antibody type: Rabbit Polyclonal

Secondary antibody type: Polymer-HRP-Goat anti-Rabbit

Kit Component

| Component | Size | Concentration |
|--------------------------|--------------------|---------------|
| Antigen Retrieval Buffer | 100 mL | 50× |
| Washing Buffer | 100 mL ×2 | 20× |
| Blocking Buffer | 5 mL | RTU |
| Primary Antibody | 5 mL | RTU |
| Secondary Antibody | 5 mL | RTU |
| Chromogen Component A | 0.2 mL | RTU |
| Chromogen Component B | 4 mL | RTU |
| Signal Enhancer | 5 mL | RTU |
| Counter Staining Reagent | 5 mL | RTU |
| Mounting Media | 5 mL | RTU |
| Control Slide | 1 slide (Optional) | FFPE |
| Datasheet | 1 Copy | |
| Manual | 1 Copy | |

Storage Instructions

All the reagents are stored at 2-8°C. The kit is stable for 6 months from the date of receipt.

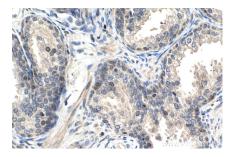
Background

ZMPSTE24(CAAX prenyl protease 1 homolog) gene encodes a zinc metalloproteinase involved in the processing of farnesylated proteins. The significance of ZMPSTE24 in human disease stems from its role as an enzyme necessary for the correct processing and maturation of lamin A ,an intermediate filament component of the nuclear envelope.

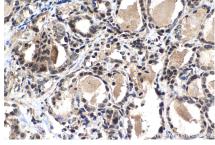
Synonyms

CAAX prenyl protease 1 homolog, FACE 1, FACE1, STE24, Ste24p, ZMPSTE24

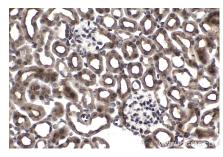
Selected Validation Data



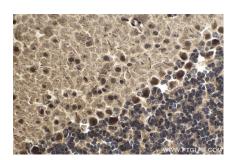
Immunohistochemical analysis of paraffinembedded human prostate cancer tissue slide using KHC1478 (ZMPSTE24 IHC Kit).



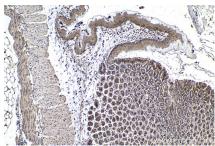
Immunohistochemical analysis of paraffinembedded human thyroid cancer tissue slide using KHC1478 (ZMPSTE24 IHC Kit).



Immunohistochemical analysis of paraffinembedded mouse kidney tissue slide using KHC1478 (ZMPSTE24 IHC Kit).



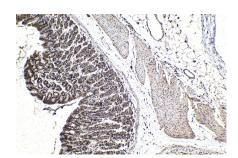
Immunohistochemical analysis of paraffinembedded mouse cerebellum tissue slide using KHC1478 (ZMPSTE24 IHC Kit).



Immunohistochemical analysis of paraffinembedded mouse stomach tissue slide using KHC1478 (ZMPSTE24 IHC Kit).



Immunohistochemical analysis of paraffinembedded rat cerebellum tissue slide using KHC1478 (ZMPSTE24 IHC Kit).



Immunohistochemical analysis of paraffinembedded rat stomach tissue slide using KHC1478 (ZMPSTE24 IHC Kit).