



# IHCeasy PSMA3 Ready-To-Use IHC Kit

Catalog Number: KHC1563

**General Information** 

Sample type: FFPE tissue Cited sample type: Reactivity: Human, Mouse, Rat Cited Reactivity: Assay type: Immunohistochemistry Primary antibody type: Mouse Monoclonal

Secondary antibody type: Polymer-HRP-Goat anti-Mouse

#### Kit Component

Component	Size	Concentration
Antigen Retrieval Buffer	100 mL	50×
Washing Buffer	100 mL ×2	20×
Blocking Buffer	5 mL	RTU
Primary Antibody	5 mL	RTU
Secondary Antibody	5 mL	RTU
Chromogen Component A	0.2 mL	RTU
Chromogen Component B	4 mL	RTU
Signal Enhancer	5 mL	RTU
Counter Staining Reagent	5 mL	RTU
Mounting Media	5 mL	RTU
Control Slide	1 slide (Optional)	FFPE
Datasheet	1 Copy	
Manual	1 Copy	

## Storage Instructions

All the reagents are stored at 2-8°C. The kit is stable for 6 months from the date of receipt.

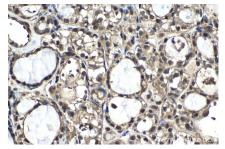
### Background

PSMA3(Proteasome subunit alpha type-3) is also named as HC8, PSC8 and belongs to the peptidase T1A family. The proteasome is a multicatalytic protease complex that catalyzes an energy-dependent, extralysosomal proteolytic pathway responsible for selective elimination of proteins with aberrant structures and naturally occurring short-lived proteins related to metabolic regulation and cell cycle progression. It has 2 isoforms produced by alternative splicing.

# Synonyms

HC8, Macropain subunit C8, Proteasome component C8, PSC3, PSC8, PSMA3

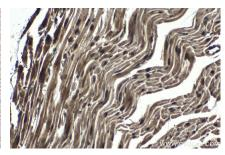
#### **Selected Validation Data**



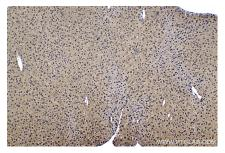
Immunohistochemical analysis of paraffinembedded human thyroid cancer tissue slide using KHC1563 (PSMA3 IHC Kit).



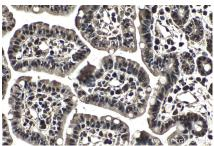
Immunohistochemical analysis of paraffinembedded human liver cancer tissue slide using KHC1563 (PSMA3 IHC Kit).



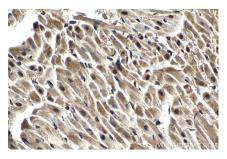
Immunohistochemical analysis of paraffinembedded mouse heart tissue slide using KHC1563 (PSMA3 IHC Kit).



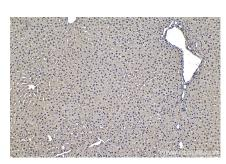
Immunohistochemical analysis of paraffinembedded mouse liver tissue slide using KHC1563 (PSMA3 IHC Kit).



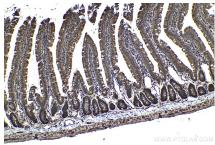
Immunohistochemical analysis of paraffinembedded mouse small intestine tissue slide using KHC1563 (PSMA3 IHC Kit).



Immunohistochemical analysis of paraffinembedded rat heart tissue slide using KHC1563 (PSMA3 IHC Kit).



Immunohistochemical analysis of paraffinembedded rat liver tissue slide using KHC1563 (PSMA3 IHC Kit).



Immunohistochemical analysis of paraffinembedded rat small intestine tissue slide using KHC1563 (PSMA3 IHC Kit).