



# IHCeasy PSMA5 Ready-To-Use IHC Kit

Catalog Number: KHC1571

**General Information** 

Sample type: FFPE tissue Cited sample type: Reactivity: Human, Mouse, Rat Cited Reactivity: Assay type: Immunohistochemistry Primary antibody type: Rabbit Polyclonal

Secondary antibody type: Polymer-HRP-Goat anti-Rabbit

#### Kit Component

Component	Size	Concentration
Antigen Retrieval Buffer	100 mL	50×
Washing Buffer	100 mL ×2	20×
Blocking Buffer	5 mL	RTU
Primary Antibody	5 mL	RTU
Secondary Antibody	5 mL	RTU
Chromogen Component A	0.2 mL	RTU
Chromogen Component B	4 mL	RTU
Signal Enhancer	5 mL	RTU
Counter Staining Reagent	5 mL	RTU
Mounting Media	5 mL	RTU
Control Slide	1 slide (Optional)	FFPE
Datasheet	1 Copy	
Manual	1 Copy	

## Storage Instructions

All the reagents are stored at 2-8°C. The kit is stable for 6 months from the date of receipt.

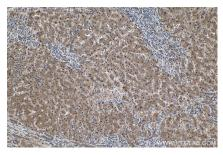
### Background

Proteasome subunit alpha type-5(PSMA5) is a component of the 20S core proteasome complex involved in the proteolytic degradation of most intracellular proteins. This complex plays numerous essential roles within the cell by associating with different regulatory particles. It binds to two 19S regulatory particles(RP) to form the 26S proteasome, an ATP-dependent multisubunit protease that degrades polyubiquitinated proteins into small peptides.

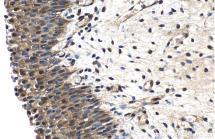
## Synonyms

Macropain zeta chain, Proteasome zeta chain, PSC5, PSMA5, ZETA

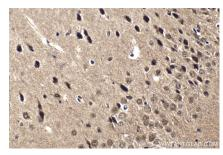
#### **Selected Validation Data**



Immunohistochemical analysis of paraffinembedded human liver cancer tissue slide using KHC1571 (PSMA5 IHC Kit).



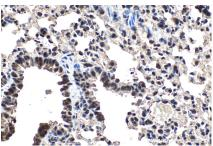
Immunohistochemical analysis of paraffinembedded human urothelial carcinoma tissue slide using KHC1571 (PSMA5 IHC Kit).



Immunohistochemical analysis of paraffinembedded mouse brain tissue slide using KHC1571 (PSMA5 IHC Kit).



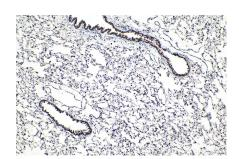
Immunohistochemical analysis of paraffinembedded mouse liver tissue slide using KHC1571 (PSMA5 IHC Kit).



Immunohistochemical analysis of paraffinembedded mouse lung tissue slide using KHC1571 (PSMA5 IHC Kit).



Immunohistochemical analysis of paraffinembedded rat liver tissue slide using KHC1571 (PSMA5 IHC Kit).



Immunohistochemical analysis of paraffinembedded rat lung tissue slide using KHC1571 (PSMA5 IHC Kit).